



Turning the Ship Towards Life Course Theory, Social Determinants of Health, & Preconception Care

Katie Gillespie, RN, BSN Terry Kruse, RN, BSN Patrice M. Onheiber, MPA

Outline



Disparities in Birth Outcomes:


🔆 The Wisconsin Story



Life Course Theory to Action:

- A Improving Birth Outcomes
- 🕸 Improving Women's Health
- 🔆 Building Early Childhood Systems
- Promoting Program Integration
- Guiding State Plans and Goals

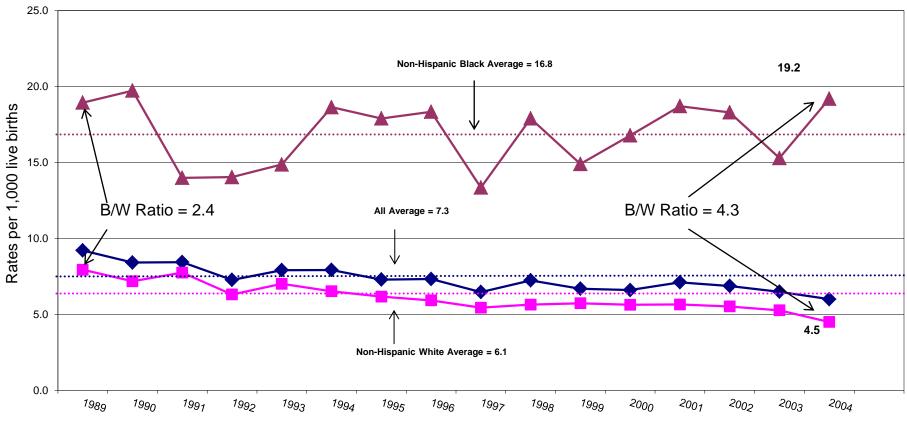




Disparities in Birth Outcomes: THE WISCONSIN STORY



Infant Mortality Rates: Total, White, and African American, Wisconsin 1989-2004 - new



Source: WISH (Wiscosnin Interactive Statistics on Health), Infant Mortality Module, accessed 8/9/05.

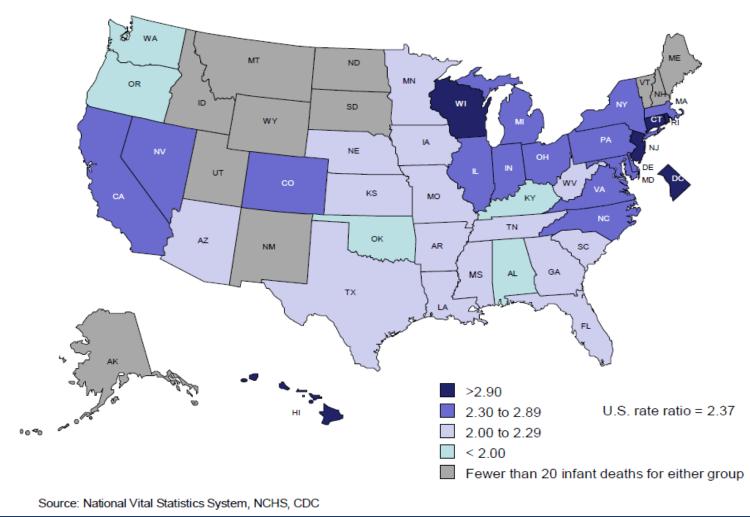


African American infant mortality rates, among reporting states, 2000-2002

	US	13.6						
Rank	State	Black Rate	Rank	State	Black Rate	Rank	State	Black Rate
1	Washington	9.5	14	Florida	13.0	26	Mississippi	14.7
2	Oregon	10.4	15	Georgia	13.4	29	Delaware	14.9
3	Massachusetts	10.5	16	New Jersey	13.6	30	South Carolina	14.9
4	Kentucky	10.8	16	Virginia	13.6	31	Nebraska	15.0
4	Minnesota	10.8	18	Colorado	13.7	32	North Carolina	15.1
6	Texas	11.1	18	Louisiana	13.7	33	District of Columbia	15.3
7	New York	11.2	18	Nevada	13.7	33	Ohio	15.3
8	California	11.4	21	Indiana	13.9	35	Missouri	15.6
8	lowa	11.4	22	Connecticut	14.3	36	Illinois	15.8
10	West Virginia	11.7	22	Arizona	14.4	36	New Mexico	15.8
11	Rhode Island	12.6	23	Pennsylvania	14.4	38	Michigan	16.9
12	Maryland	12.7	25	Oklahoma	14.5	39	Tennessee	17.0
13	Arkansas	12.8	26	Alabama	14.7	40	Wisconsin	17.9
			26	Kansas	14.7			



Infant mortality rate ratio of non-Hispanic black to non-Hispanic white by state, 2005-2007



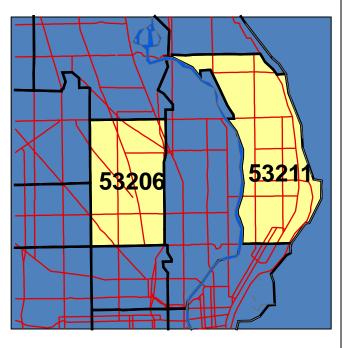
Infant Mortality Rates, 2002-2006

State/County City	White	Black	Hispanic	B/W Ratio
Dane	3.8	6.45	5.5	1.7
Madison	3.2	7.15	6.3	2.2
Kenosha	4.1	18.0	3.35	4.4
Kenosha City	3.4	17.5	3.6	5.2
Milwaukee	5.8	17.3	7.15	3.0
Milwaukee City	6.7	17.2	7.2	2.6
Racine	7.65	23.4	10.5	3.1
Racine City	6.9	23.0	8.9	3.3
Rock	4.5	18.8	5.0	4.1
Beloit	6.6	19.2	Х	2.9
Wisconsin	5.2	17.0	6.3	3.3

Note: 'X' denotes less than 5 events and is not reported. WISH (Wisconsin Interactive Statistics on Health), Infant Mortality Module, accessed 10/8/07.



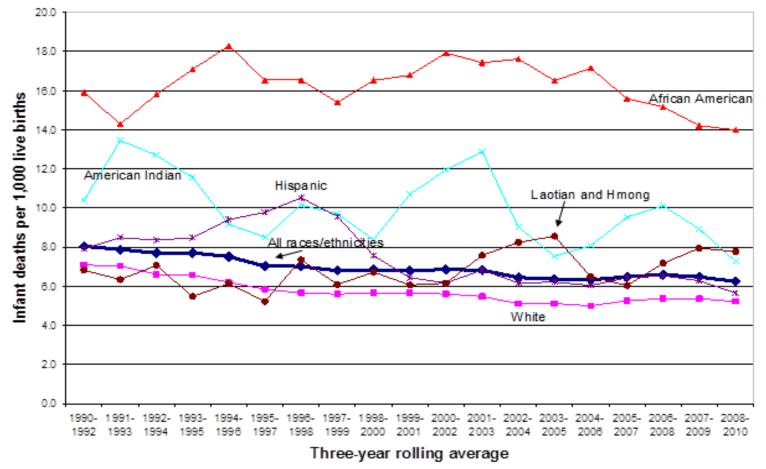
A tale of two zip codes



Population*	<u>53206</u> 32,868	<u>53211</u> 35,225
Median age*	25.8	29.9
African American*	96.1%	2.5%
High school graduate (25+ yrs of age)*	57.6%	95.7%
Disabled (21-64 yrs of age)*	37.0%	9.3%
Median family income*	\$21,867	\$70,704
Families below poverty level*	35.0%	3.6%
Teen birth rate 2004**	111	3
HIV rate 2004***	47	9
STD rate (15-19 yrs of age)***	22,795	1,070
 Source: 2000 U.S. Census data ** Per 1,000 population *** Per 100,000 population 		

Hoxie, N






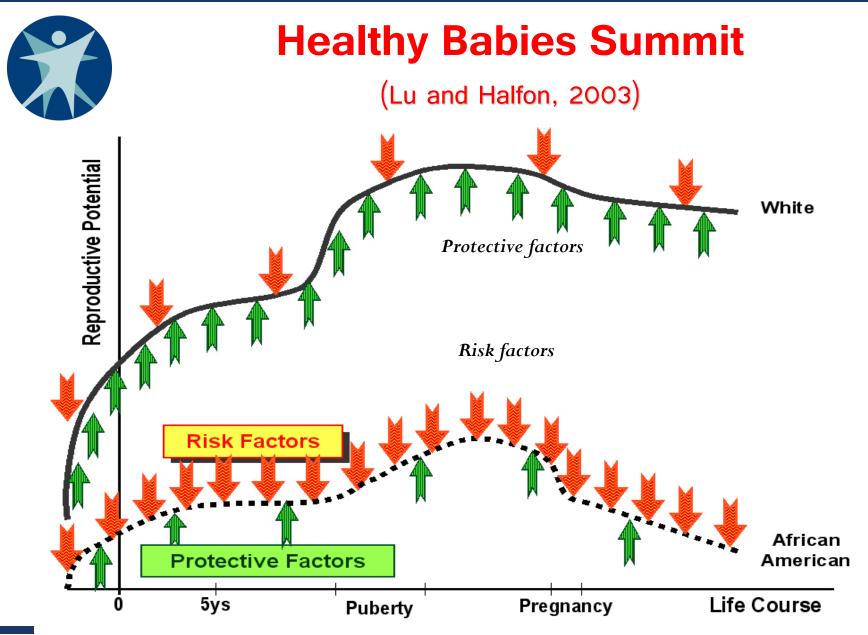
Wisconsin Births and Infant Deaths, 2010.

Wisconsin Department of Health Services





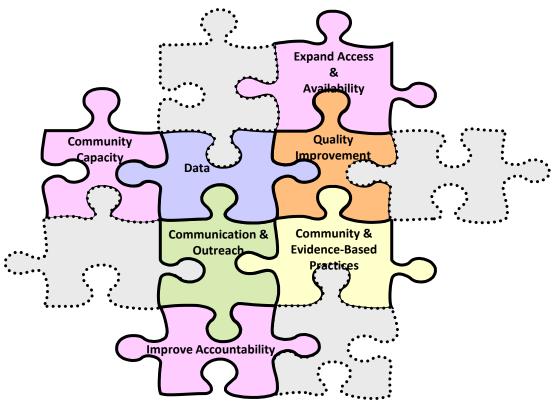
Life Course Theory to Action: IMPROVING BIRTH OUTCOMES





A Framework for Action to Eliminate Racial and Ethnic Disparities in Birth Outcomes Wisconsin 2008-2011

http://www.dhs.wisconsin.gov/healthybirths/






ABCs for Healthy Babies

Focus Group Research, conducted in 2008

Milwaukee, Racine, Kenosha, Beloit, Madison

18 groups, 180 African American mothers, fathers, grandmothers

State Minority Health and Tobacco funds





ABCs for Healthy Families



HRSA First Time Motherhood/ New Parents Initiative

- Improve birth outcomes for African American infants in Wisconsin
- Increase integration of life course perspective into preconception/interconception care
- Link to health and support services in Milwaukee and Racine
- Increase father involvement and support couples transitioning to roles as parents



Michael Lu, MD, MPH, Associate Professor, obstetrics, gynecology and public health, University of California, Los Angeles (UCLA)

Mario Drummonds, MS, LCSW, MBA, Executive Director, CEO Northern Manhattan Perinatal Partnership, Harlem, NY

Fleda Mask Jackson, PhD, Member of the National Advisory Committee on Health Disparities for the Centers for Disease Control and Prevention

James Collins, MD, MPH, Attending physician, Neonatology; Professor of Pediatrics, Northwestern University's Feinberg School of Medicine

Kumea Shorter-Gooden, PhD, Full Professor and System-wide Director of International-Multicultural Initiatives, Alliant International University, Alhambra, California













Community Advisory Board

Purpose:

 To provide a forum for community and family members to participate in the planning, implementation, and evaluation of ABCs for Healthy Families


Composition:

- social services agencies
- health providers
- community advocates
- mothers, fathers, students, parents, retired nurse, etc.





Billboard



text "NoStress" to 32075

myspace.com/JourneyofaLifetime



text4baby™

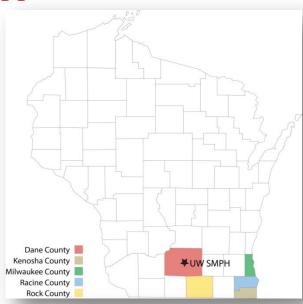
- Free service for pregnancy and baby's first year
- ~4,500
 Wisconsin mothers have enrolled
- 250 new users enroll each month on ave.



Lifecourse Initiative for Healthy Families General Overview

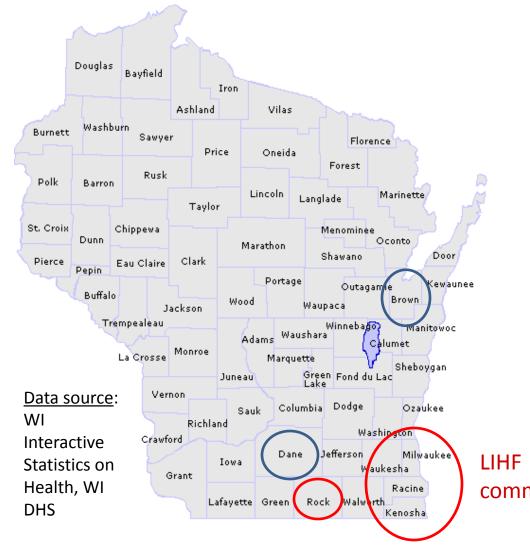
AND PUBLIC HEALTH

- The Wisconsin Partnership Program's regional effort to support partnerships with communities to address high infant mortality among African Americans in Wisconsin.
- Emphasis on sustainable health impact, social determinants of health and widespread improvements.
- Invest in community-academic partnerships, education, research and evaluation.
 University of Wisconsin SCHOOL OF MEDICINE





African American Births, Deaths, and Infant Mortality Rates in Wisconsin, 2006-2010



	% AA	IM
County	births	rate
Brown	2%	15.8
Dane	7%	12.2
Kenosha	3%	8.2
Milw.	76%	15
Racine	6%	18.1
Rock	2%	17
Total WI	35,612	14.7
nunities		

Lifecourse Initiative for Healthy Families Core Program Elements

Phase One: Planning

Phase Two: Implementation and Evaluation



Community Planning and Visioning



Lifecourse Collaboratives



Community Action and Evaluation Plans



Evidence-Based Interventions to Address Risk and Protective Factors



Policy, Systems and Environmental Change



Evaluate, Communicate and Leverage Resources

Lifecourse Initiative for Healthy Families WI Partnership Program Funding Support

Community Grants

- 1. Establish MCH Collaboratives (2010-2012)
- 2. Collaborative System Change (2012-2014)
- 3. Project Grants (2013-2016)
- 4. Collaborative Systems Change (2014-2019)

Evaluation and Capacity Building

- 1. Establish a Regional Program Office
- 2. Support PRAMS oversample
- 3. Support program evaluation




\$1 million

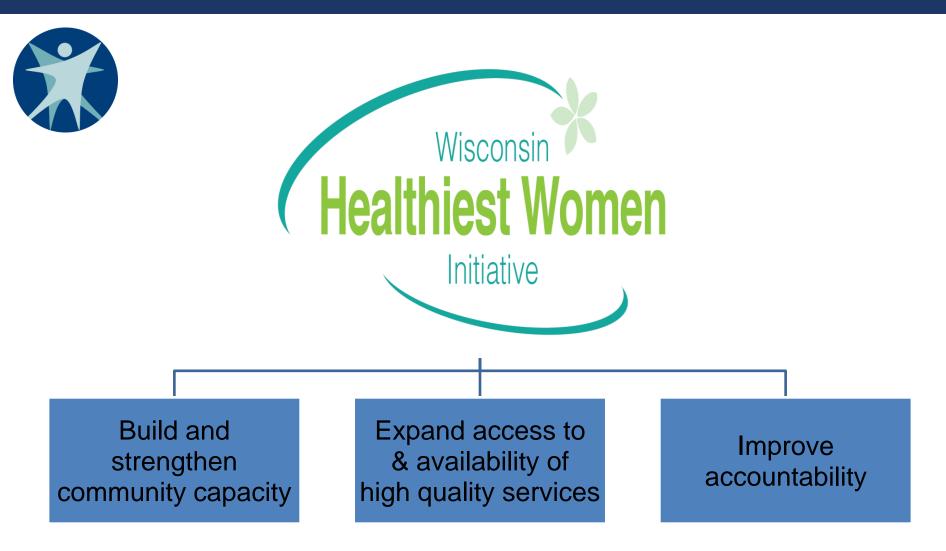
- \$1 million
- \$4 million
- \$4 million

Wisconsin Department of Health Services





Life Course Theory to Action: IMPROVING WOMEN'S HEALTH



Data

		Da	ta					
Focus Areas	Indicators	WI Women Ages 18-44 (%)	US Women Ages 18-44* (%)	White** (%)	B lack** (%)	American Indian** (%)	Hispanic (%)	Other n Hispanic (%)
	Poverty (<200% Federal Poverty Level)	28	37	25	57	n/a	n/a	n/a
Social/Economic Determinants	Physical abuse prior to pregnancy	5.8	3.3 (median)	4.2	14.2	+	9.3	5.9†
	Less than a high school education	7	11	5	15	n/a	26	n/a
	Unintended pregnancy	35	40 (median)	30	61	+	45	44+
Sexual Health and	Sexually transmitted infections (rate per 100,000 women age 18-44)	1624	2023	542	6015	2302	1223	1164
Pregnancy Planning	Inter-pregnancy interval < 18 months (percent of repeat live births)	33	n/a	33	35	37	29	38
	Folic acid / multi-vitamin everyday in month prior to pregnancy	33	30 (median)	37	23	+	20	26
Cubatana Mar	Current smokers	23	19	23	28	37	26	19
Substance Use	Binge drinking	25	14	24	17	26	21	11
	Obese (BMI ≥30)	23	24	20	42	40	29	22
Owners in the lot as its	Consume at least 5 fruit/vegetable servings per day	26	27	25	21	n/a	n/a	n/a
Overweight/Obesity	Meet guidelines for moderate / vigorous physical activity	59	51	59	54	n/a	n/a	n/a
	Any exercise (other than regular job)	84	n/a	85	67	77	74	72
Mental Health	Postpartum depressive symptoms	14	13 (median)	11	26	+	18	21+
	Mental health not good for 14+ days in last month	12	13	11	20	23	25	15

WISCONSIN'S STATEWIDE FRAMEWORK FOR IMPROVING WOMEN'S HEALTH



http://www.dhs.wisconsin.gov/healthybirths/








• Statewide MCH contract

 Integrating preconception health services into a women's health clinic in Milwaukee

 Integrating preconception health services into an HMO in Southeastern Wisconsin Wisconsin Department of Health Services





Life Course Theory to Action: BUILDING EARLY CHILDHOOD SYSTEMS



Local Initiatives

- Wisconsin Healthiest Families
 - Family Supports
 - Child Development
 - Mental Health
 - Safety and Injury Prevention
- Keeping Kids Alive
 - Child Death Review
 - Fetal Infant Mortality Review



Activities

STEPS

- Assessment
- Plan
- Implementation and Evaluation
- Sustainability and Quality Improvement

CORE ACTIVITIES

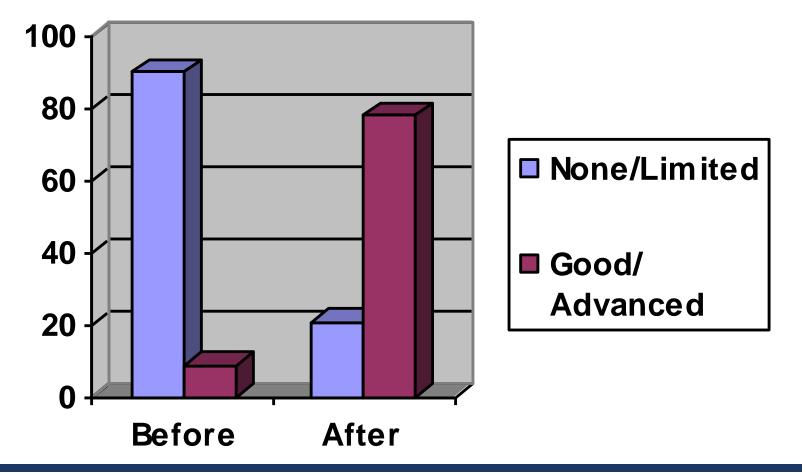
- MCH Core
 Competencies and
 Training
- Partnerships
- Provide training on the Life Course Framework for community partners

Life Course Training for Local Public Health Providers

- Regional Presentations
- Life Course Interactive Activity
- Life Course Toolkit
- Website
- Train-the-Trainer Presentation
- Individual Technical Assistance



Survey Results: Knowledge of Life Course Framework BEFORE implementation of objective and AFTER participation in education





Making the Link for Children and Youth with Special Health Care Needs

CYSHCN Outcomes


- Partner in decisions
- Medical home
- Insurance
- Screening
- Organized service system
- Transition services

Life Course Concepts

- Timeline
- Timing
- Environment
- Equity
- Risk and Protective Factors

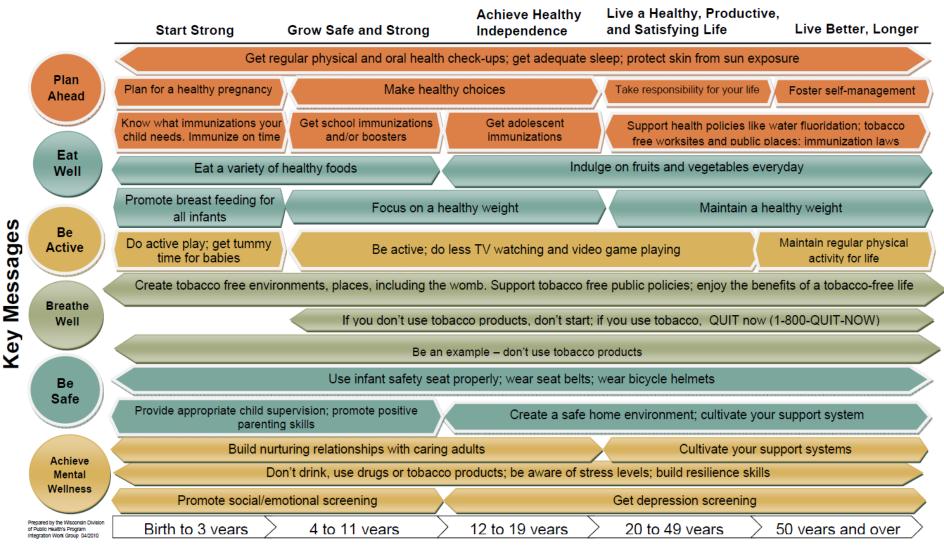
Wisconsin Department of Health Services





Life Course Theory to Action: PROMOTING PROGRAM INTEGRATION

Wisconsin HEALTHY PEOPLE AT EVERY STAGE OF LIFE FRAMEWORK: Core Messages





Medicaid and Managed Care

- High Risk Birth Registry
- Medical Home Pilot for Birth Outcomes
 - Pay-for-Performance benchmarks
 - Evidence-based practices
 - Mental Health and Social Services Referrals

Timeline Timing Environment Equity



Prenatal Care Coordination and Family Planning


Women's Health Now and Beyond Pregnancy

– Standard of care for 3rd trimester contraception

- Family Planning Pilot
 - Hand-ups not hand-offs
 - Addresses smoking, physical activity, depression
 - Prenatal Care Coordination services

Wisconsin Department of Health Services





Life Course Theory to Action: GUIDING STATE PLANS AND GOALS



Vision



"Everyone living better, longer"

Goals

Improve Health across the Life Span Eliminate Health Disparities and Achieve Health Equity



 Process included multiple partners around the state to select the most important objectives

 Healthy Growth and Development focus area identified preconception and interconception health as an objective

Healthiest Wisconsin 2020 Baseline and Health Disparities Report Healthy Growth and Development



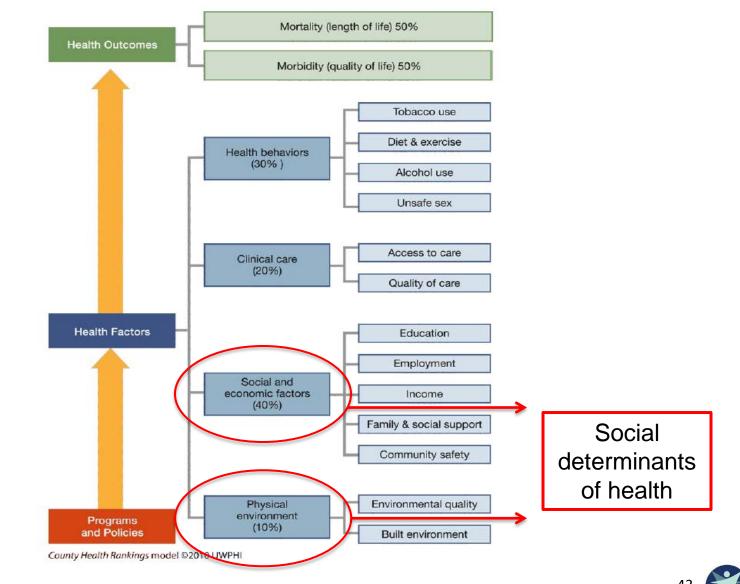
Wisconsin Department of Health Services

January 2014

P-00522H

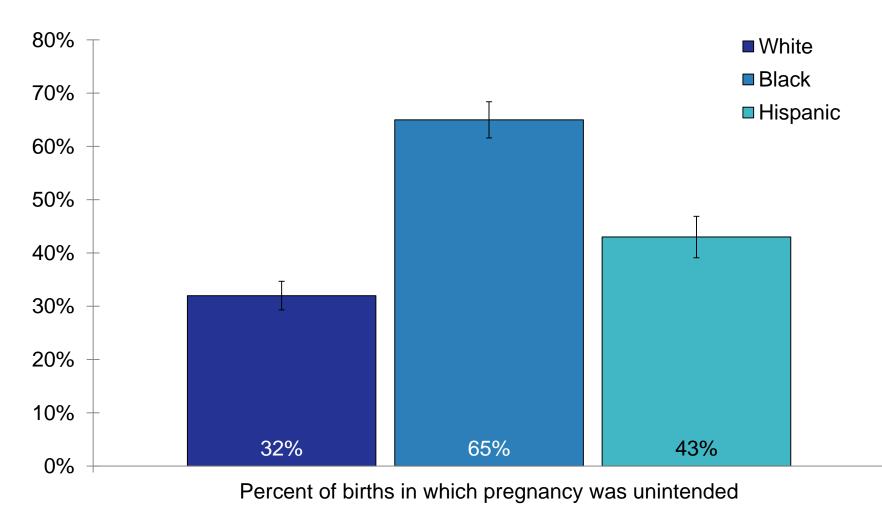
HEALTHY GROWTH AND DEVELOPMENT

Factors that influence health



Source: University of Wisconsin Population Health Institute. County Health Rankings 2013, http://www.countyhealthrankings.org/our-approach

Unintended pregnancy as a percent of births, by race/ethnicity, Wisconsin, 2009-2011



Source: Wisconsin Department of Health Services, Division of Public Health, PRAMS, 2009-2011.



Wisconsin Department of Health Services Goals to Reduce Infant Mortality

"By 2014, reduce prematurity by eight percent from 2009 baseline."

"By 2020, reduce racial and ethnic disparities in birth outcomes by 10 percent from the 2010 baseline, including infant mortality and prematurity."



Region V CollN Strategy Areas

- **EEDs:** Reduction in Early Elective Delivery (non-medically indicated delivery before 39 weeks)
- **SIDS/SUID/Safe Sleep**: Prevention of Sudden Infant Death Syndrome and Sudden Unexplained Infant Deaths through the promotion of Safe Sleep practices
- Enhancement of Preconception Health and Interconception
 Care
- Addressing **Social Determinants** of Health



Thank you!

kategillespie@dhs.wisconsin.gov

(608-266-1538

terrykruse@dhs.wisconsin.gov

(608) 267-9662

patriceonheiber@dhs.wisconsin.gov

(608) 266-3894

Presentation Title

Office/Division Name if desired