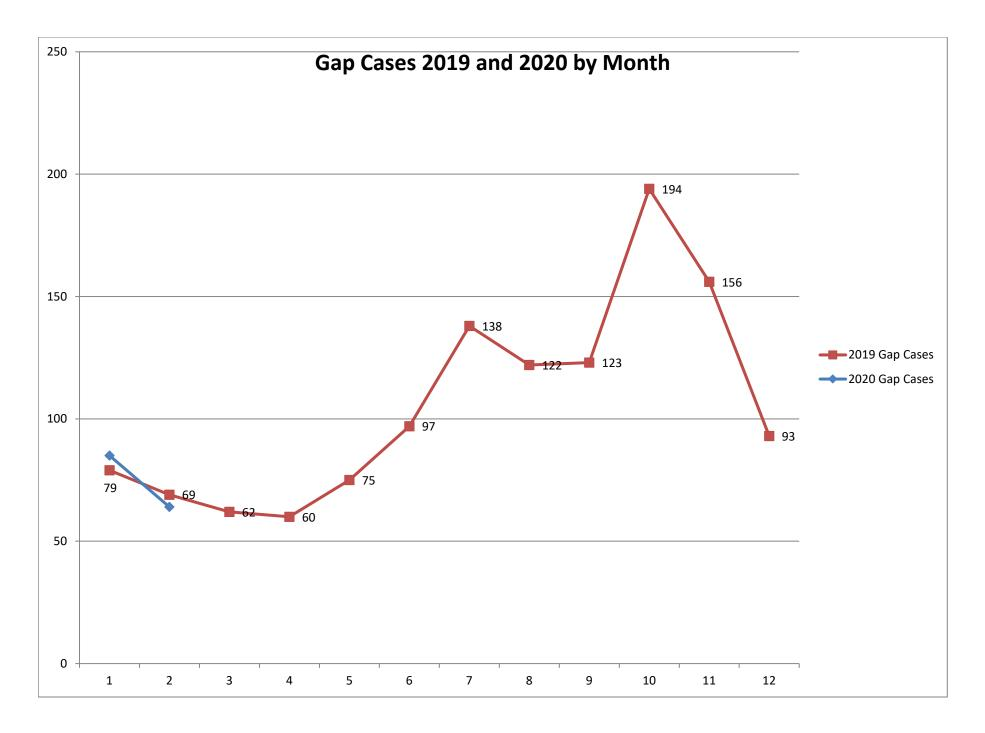
Gap Case Report February 2020

Table of Contents

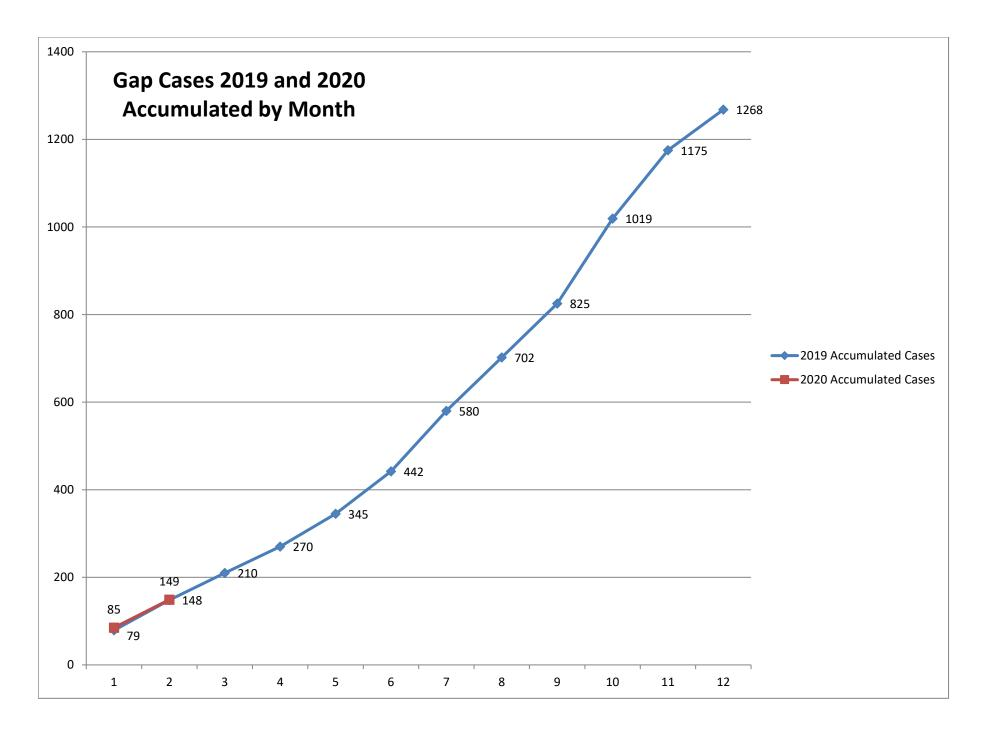
Two Year Gap Case Data	2
Two Year Gap Case Graph	3
Two Year Gap Accumulated Graph	2
Gap Case Data by Consortium	5
Gap Case Graph by Consortium	6
Gap Case Data by County	7

Gap Eligible Cases February 2020

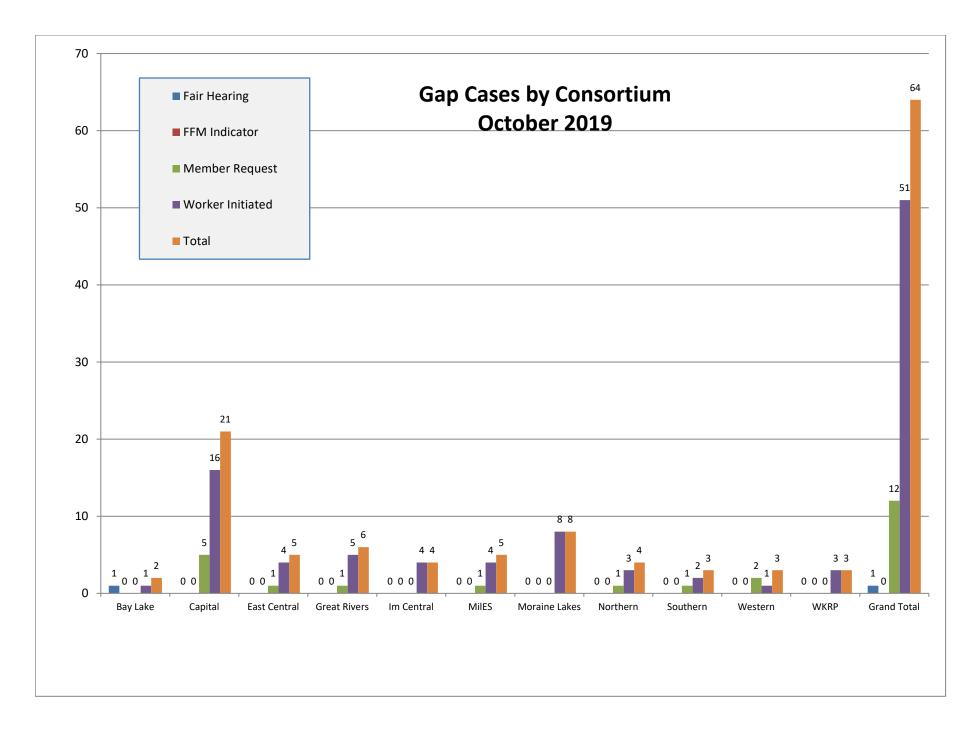
Month	2020 Gap Cases	2020 Accumulated Cases	2019 Gap Cases	2019 Accumulated Cases
January	85	85	79	79
February	64	149	69	148
March			62	210
April			60	270
May			75	345
June			97	442
July			138	580
August			122	702
September			123	825
October			194	1019
November			156	1175
December			93	1268



March 19, 2020 IMAC Meeting Page 3 of 7



Gap Cases by Consortium for February 2020						
	Fair Hearing	FFM Indicator	Member Request	Worker Initiated	Total	
Bay Lake	1	0	0	1	2	
Capital	0	0	5	16	21	
East Central	0	0	1	4	5	
Great Rivers	0	0	1	5	6	
Im Central	0	0	0	4	4	
MilES	0	0	1	4	5	
Moraine Lakes	0	0	0	8	8	
Northern	0	0	1	3	4	
Southern	0	0	1	2	3	
Western	0	0	2	1	3	
WKRP	0	0	0	3	3	
Grand Total	1	0	12	51	64	



Gap Cases by County October 2019					
County	Fair Hearing	FFM Indicator	Member Request	Worker Initiated	Total
Ashland	0	0	0	1	1
Barron	0	0	0	1	1
Brown	0	0	0	1	1
Calumet	0	0	0	1	1
Columbia	0	0	1	1	2
Dane	0	0	4	12	16
Dodge	0	0	0	2	2
Eau Claire	0	0	0	1	1
Grant	0	0	0	1	1
Kenosha	0	0	0	2	2
Lafayette	0	0	0	1	1
Langlade	0	0	0	1	1
Lincoln	0	0	1	0	1
Manitowoc	0	0	0	1	1
Marathon	0	0	0	2	2
Milwaukee	0	0	1	4	5
Oconto	1	0	0	0	1
Oneida	0	0	0	1	1
Ozaukee	0	0	0	1	1
Pierce	0	0	0	1	1
Racine	0	0	0	1	1
Rock	0	0	1	0	1
Saint Croix	0	0	1	0	1
Sauk	0	0	0	1	1
Trempealeau	0	0	2	0	2
Vernon	0	0	0	1	1
Walworth	0	0	0	1	1
Washburn	0	0	0	2	
Waukesha	0	0	0	6	
Winnebago	0	0	1	2	3
Wood	0	0	0	2	2
Total	1	0	12	51	64