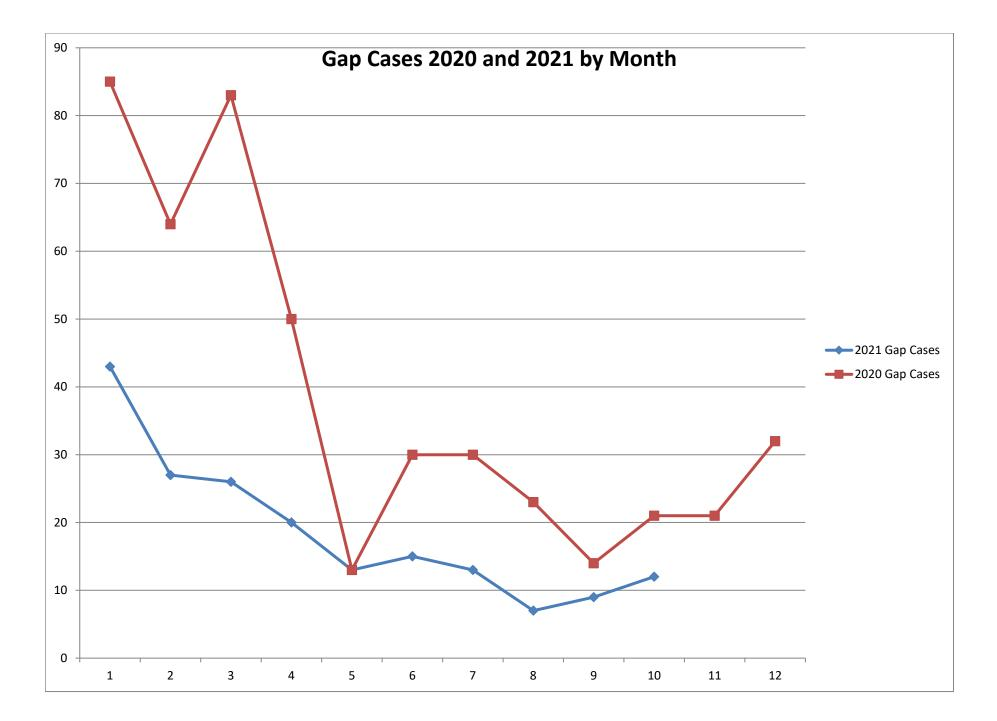
## Gap Case Report October 2021

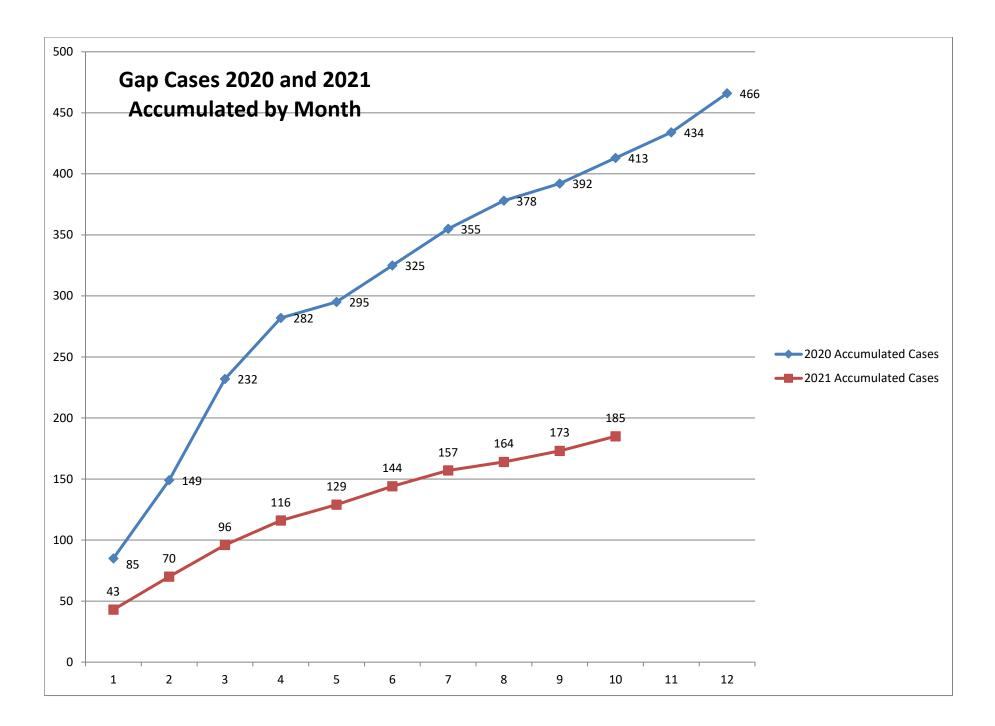
Table of Contents

Two Year Gap Case Data	2
Two Year Gap Case Graph	3
Two Year Gap Accumulated Graph	4
Gap Case Data by Consortium	5
Gap Case Graph by Consortium	6
Gap Case Data by County	7

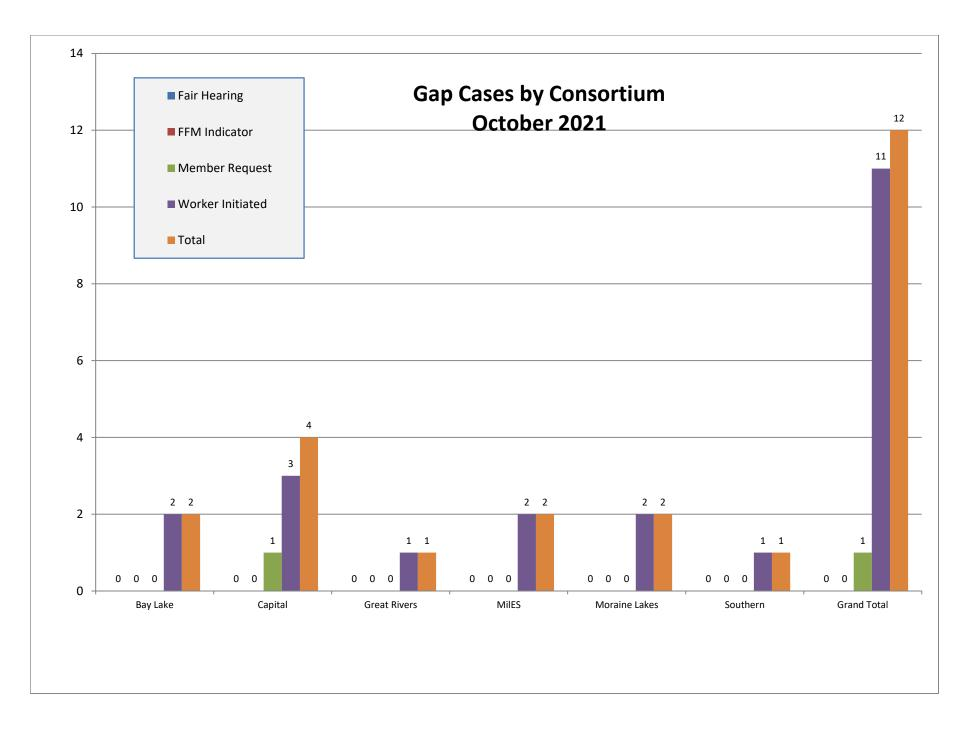
## Gap Eligible Cases October 2021

Month	2021 Gap Cases	2021 Accumulated Cases	2020 Gap Cases	Accumulated
January	43	43	85	85
February	27	70	64	149
March	26	96	83	232
April	20	116	50	282
May	13	129	13	295
June	15	144	30	325
July	13	157	30	355
August	7	164	23	378
September	9	173	14	392
October	12	185	21	413
November			21	434
December			32	466





Gap Cases by Consortium for October 2021						
	Fair Hearing	FFM Indicator	Member Request	Worker Initiated	Total	
Bay Lake	0	0	0	2	2	
Capital	0	0	1	3	4	
Great Rivers	0	0	0	1	1	
Miles	0	0	0	2	2	
Moraine Lakes	0	0	0	2	2	
Southern	0	0	0	1	1	
Grand Total	0	0	1	11	12	



Gap Cases by County October 2021					
County	Fair Hearing	FFM Indicator	Member Request	Worker Initiated	Total
Brown	0	0	0	2	2
Dane	0	0	1	3	4
lowa	0	0	0	1	1
Milwaukee	0	0	0	2	2
Polk	0	0	0	1	1
Washington	0	0	0	1	1
Waukesha	0	0	0	1	1
Total	0	0	1	11	12