Gap Case Report October 2022

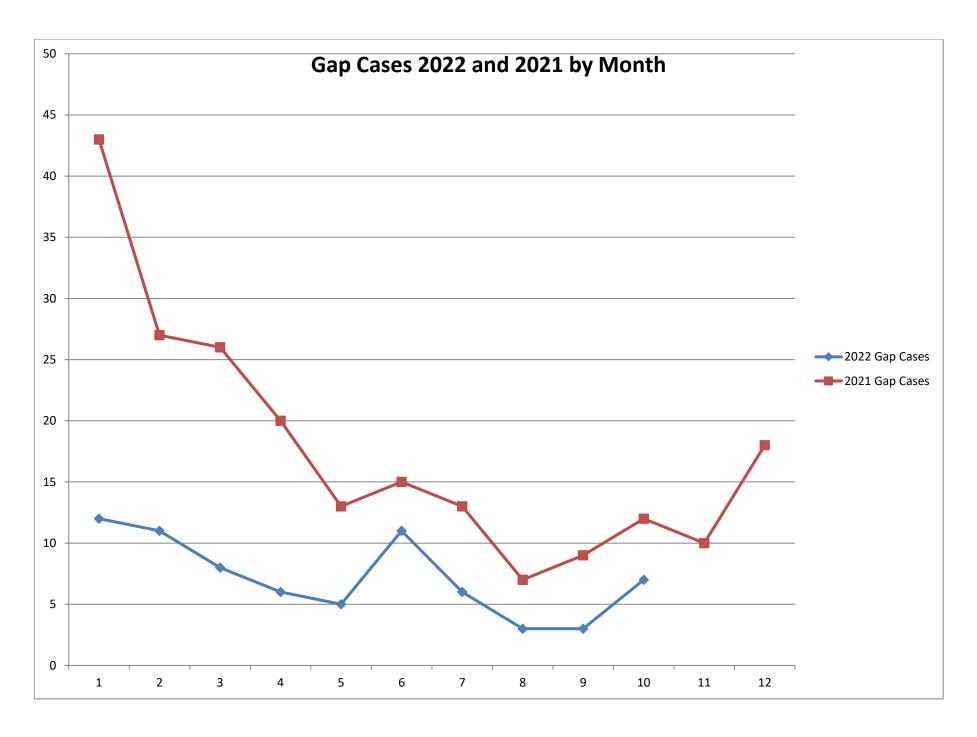
Table of Contents

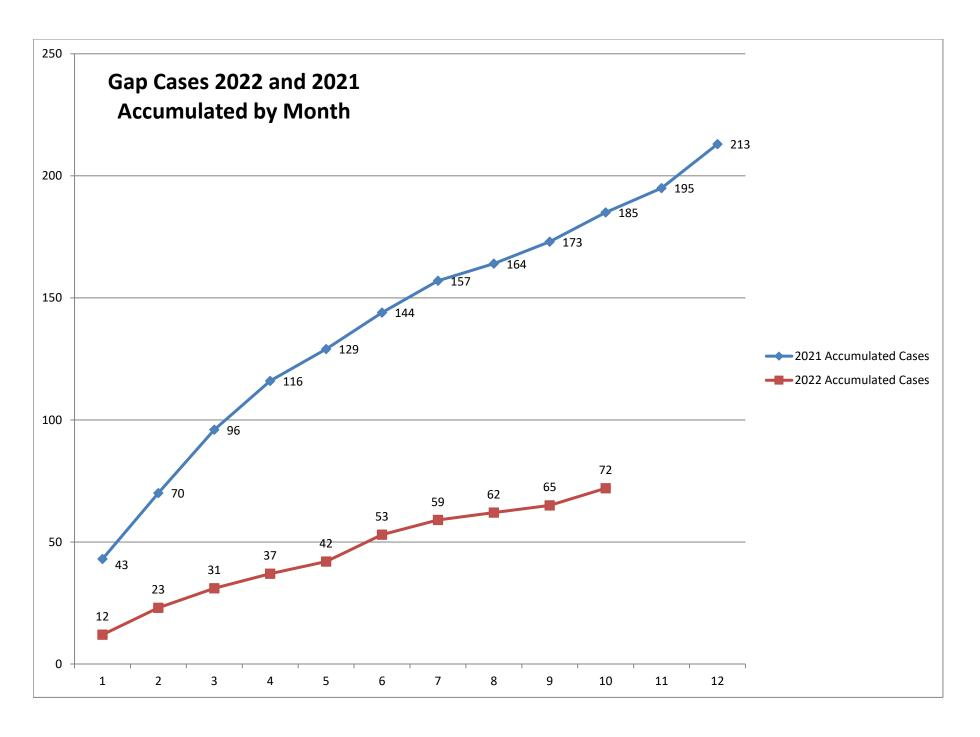
Two Year Gap Case Data	2
Two Year Gap Case Graph	
Two Year Gap Accumulated Graph	
Gap Case Data by Consortium	5
Gap Case Graph by Consortium	6
Gap Case Data by County	7

Gap Eligible Cases

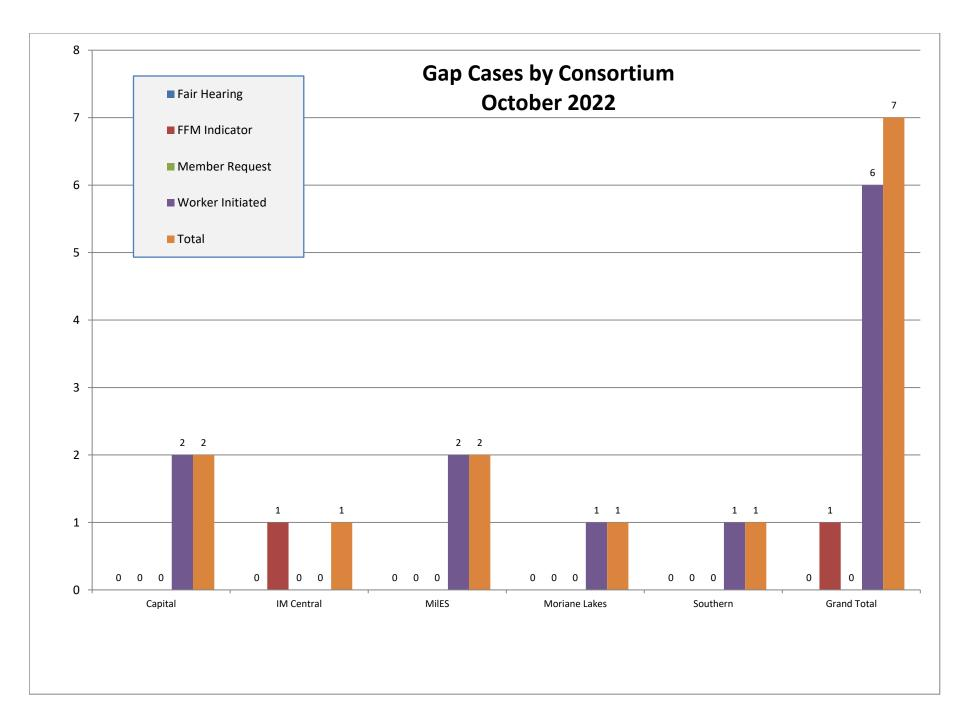
October 2022

Month	2022 Gap Cases	2022 Accumulated Cases	2021 Gap Cases	2021 Accumulated Cases
January	12	12	43	43
February	11	23	27	70
March	8	31	26	96
April	6	37	20	116
May	5	42	13	129
June	11	53	15	144
July	6	59	13	157
August	3	62	7	164
September	3	65	9	173
October	7	72	12	185
November			10	195
December			18	213





Gap Cases by Consortium for October 2022						
	Fair Hearing	FFM Indicator	Member Request	Worker Initiated	Total	
Capital	0	0	0	2	2	
IM Central	0	1	0	0	1	
MilES	0	0	0	2	2	
Moriane Lakes	0	0	0	1	1	
Southern	0	0	0	1	1	
Grand Total	0	1	0	6	7	



Gap Cases by County for October 2022						
County	Fair Hearing	FFM Indicator	Member Request	Worker Initiated	Total	
Dane	0	0	0	2	2	
Green	0	0	0	1	1	
Marathon	0	1	0	0	1	
Milwaukee	0	0	0	2	2	
Waukesha	0	0	0	1	1	
Total	0	1	0	6	7	