

**Wisconsin DHS Electronic Visit Verification (Kev Txheeb Hauv
Tshuab Hluav Taws Xob Txog Kev Sib Ntsib) (EVV)
Rau Npe Koom Kev Cob Qhia Siv
Kev Qhia Ceev rau Cov Koom Haum Muab Kev Pab**

Kom rau npe tau mus koom cov neeg tuav tswj hauj lwm cov kev kawm Sandata qhov txheej txheem, ua raws cov kauj ruam nram no:

1. Qhib qhov chaw yos nrhiav saum huab cua (xws li Microsoft Edge, Mozilla Firefox los sis Google Chrome) ntawm koj lub tshuab hluav taws xob koos pib tawj.
2. Yog tias koj tsis tau rau muaj npe tam ib lub koom haum muab Medicaid: teb kom tiav cov txheej txheem kev cim thawj rau koom haum raws li qhia ntawm Kev Cob Qhia Siv EVV qhov vas sab (<https://www.dhs.wisconsin.gov/evv/training.htm>). Sau tseg tus zauv cim lub koom haum uas muab xaiv rau koj lub koom haum ntawm Kauj Ruam 4 nram no.
Yog tias koj twb yeej rau muaj npe tam ib lub koom haum muab kev pab lawm Medicaid: Rhais mus rau Kauj Ruam 3.
3. Luam thiab lo los sis ntaus qhov chaw txuas mus rau kev cob qhia nram no rau ntawm kab yos nrhiav: <https://www.sandatalearn.com?KeyName=WIEVVAgency>
4. Teb kom tiav ntu ntawm daim phiaj rau **Sign Up (Rau Npe)**
 - a. First Name (Lub Npe)
 - b. Last Name (Lub Xeem)
 - c. Email address (Chaw sau ntawv email) (yuav tsum muaj qhov chaw sau ntawv email tom hauj lwm thiaj txheeb tau cov pov thawj ntawm qhov as khauj)
 - d. Password (Lo lus txuas nkag) (lo lus txuas nkag yuav tsum muaj tsawg kawg yog 8 tus ntawv thiab yuav tsum txuam muaj tsawg kawg yog 1 tug zauv)
 - e. Agency Name (Koom Haum Npe)
 - f. Provider Medicaid ID# (Chaw Muab Kev Pab Tus Zauv ID # ntawm Medicaid) (los sis Koom Haum Muab Kev Pab Tus Zauv ID)

Sign Up

To use the key WIEVVAgency, please sign up for a new account or login to an existing one.

First Name
Required

Middle Name

Last Name
Required

Email
Required

Password
Required

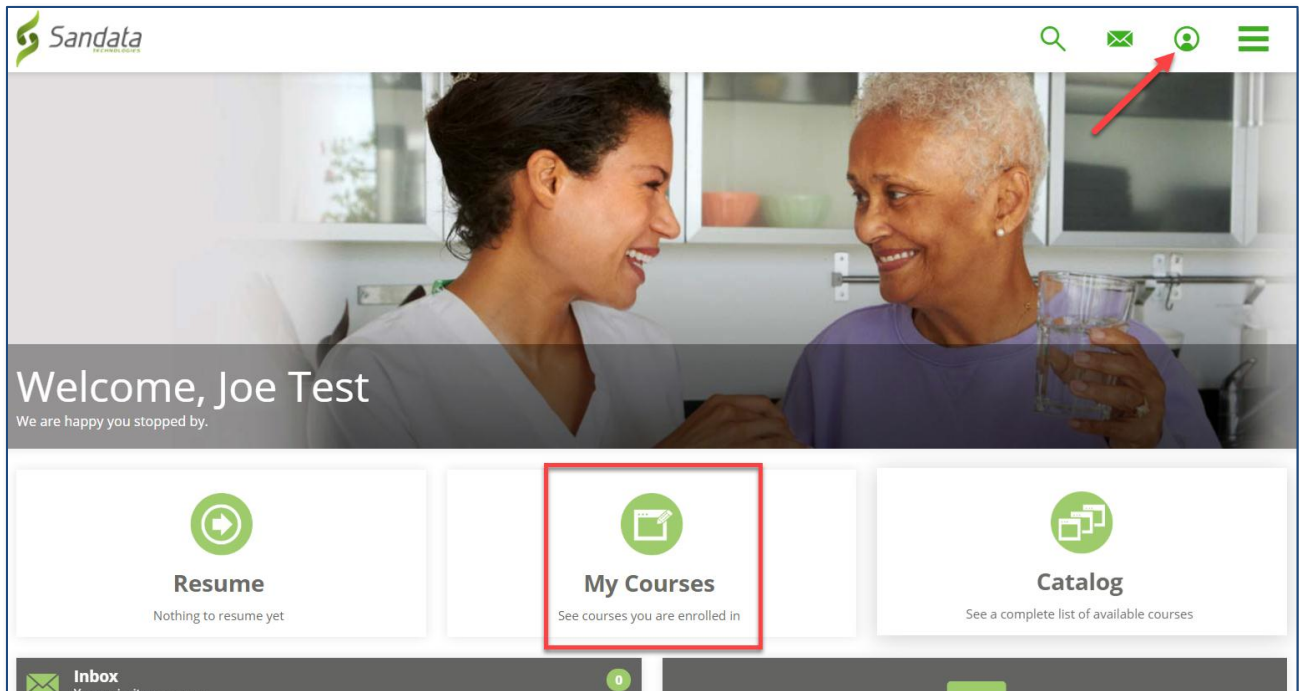
Re-enter Password
Required

Agency Name:
Required

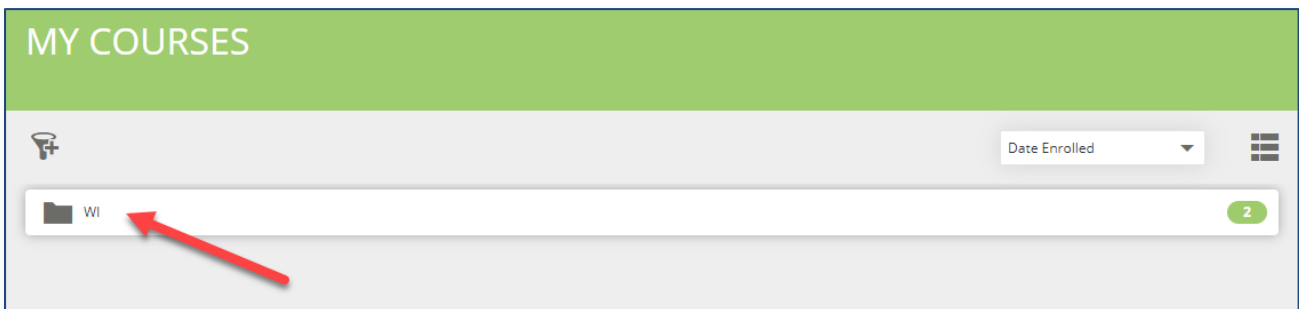
Provider Medicaid ID #
Required


Sign Up





5. Nias rau lub yeem **Sign Up (Rau Npe)**.
6. *Sandatalearn* thawj phab ntawm qhov vas sab yuav nthuav qhia. Koj lub npe siv yog koj qhov chaw sau ntawv email thiab saib tau yog nias lub qauv profile nyob lub ces kaum saum toj sab xis.
7. Nias **My Courses (Cov Kuv Kawm)** kom pom cov kev kawm uas muaj.





8. Nias rau phau ntawv kom pom cov kev kawm.









 WI

 **My Courses** > WI


Date Enrolled ▾






Wisconsin DHS - Electronic Visit Verification (EVV) Live Webinar Training for Provider Agencies

Curriculum


Start 

This is a 3-part webinar training and must be taken in order, Part 1 first, then by Part 2 and then Part 3. You must enroll and complete one session from each part in order to receive credit for completing training.



Wisconsin DHS - Electronic Visit Verification (EVV) Self-Paced Training for Provider Agencies

Online Course

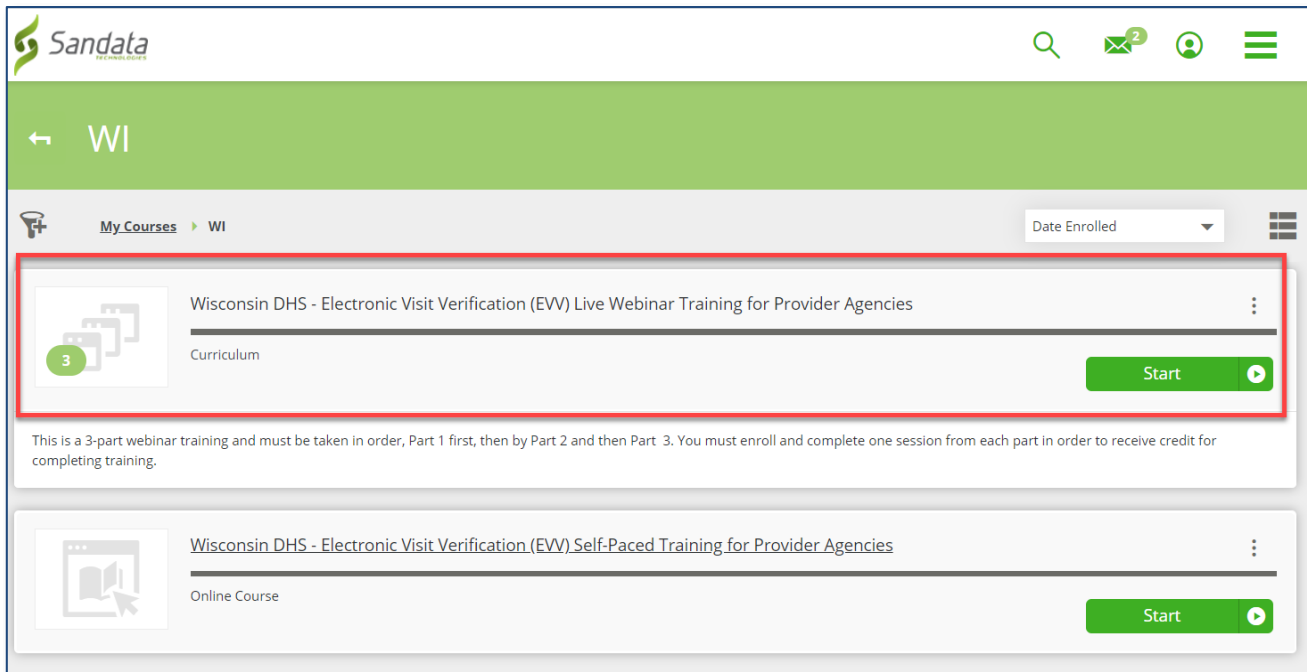
Start 

Nplooj 4 ntawm 8

HMONG

Kev xaiv kawm ntawm neeg tiag saum huab cua (qhov pom zoo kom xaiv)

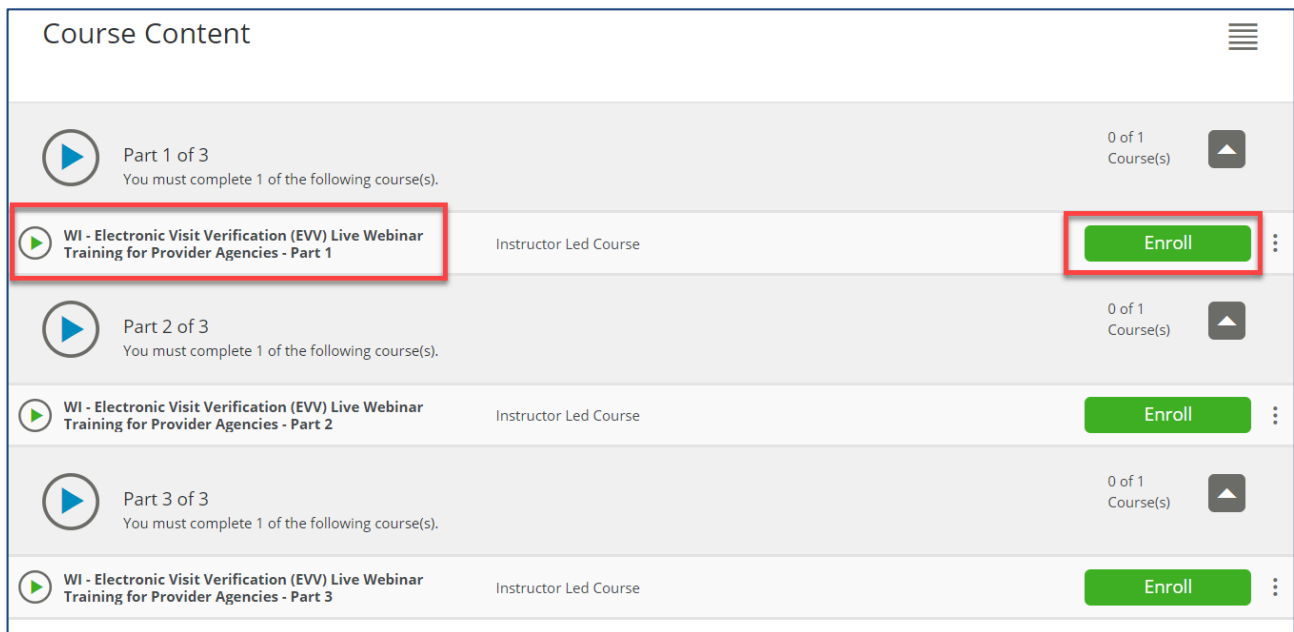
Ntawm daim phiaj *My Courses (Cov Kuv Kawm)*, nias qhov kev kawm saum huab cua (Webinar).



The screenshot shows the 'My Courses' page on the Sandata platform. The page has a green header with the Sandata logo and navigation icons. Below the header, there's a section titled 'WI' with a 'My Courses' link and a 'Date Enrolled' dropdown. Two course cards are listed:


- Wisconsin DHS - Electronic Visit Verification (EVV) Live Webinar Training for Provider Agencies**: This is a 3-part webinar training and must be taken in order, Part 1 first, then by Part 2 and then Part 3. You must enroll and complete one session from each part in order to receive credit for completing training. It has a 'Curriculum' link and a green 'Start' button.
- Wisconsin DHS - Electronic Visit Verification (EVV) Self-Paced Training for Provider Agencies**: An 'Online Course' with a green 'Start' button.

Nias lub yeem rau **Name (Npe)** los sis **Enroll (Rau Npe)/View (Saib)** nram qab ib ntu kev kawm twg. Koj yuav tsum rau npe kawm saum huab cua ib ntus sib law liag zus (kawm ntu 1 ua ntej, ces kawm ntu 2, ces mam kawm ntu 3).



The screenshot shows the 'Course Content' page for the EVV live webinar training. It lists three parts of the course, each with a play button icon and a description: 'Part 1 of 3', 'Part 2 of 3', and 'Part 3 of 3'. Each part is an 'Instructor Led Course' and has an 'Enroll' button. The first part is highlighted with a red box, and its 'Enroll' button is also highlighted with a red box.


9. Rub rov hauv kom pom cov kev kawm uas muaj, thiab nias **Enroll (Rau Npe)** rau lub sij hawm uas xav kawm.

Session(s)


AUGUST 2020
18

EVV Live Webinar Training for Provider Agencies - Part 1 (0...
9:00 AM - 11:00 AM (CDT)

Instructor: [Joe Test](#)
Location: Webinar - <https://www.myroom.hpe.com/attend/MRP4JKYEWQK4T>

Enroll


Class Size: 100
Seats Remaining: 100
Starts: August 18, 2020 9:00 AM CDT
Ends: August 18, 2020 11:00 AM CDT

AUGUST 2020
19

EVV Live Webinar Training for Provider Agencies - Part 1 (0...
1:00 PM - 3:00 PM (CDT)

Instructor: [Joe Test](#)
Location: Webinar - <https://www.myroom.hpe.com/attend/MRP4JKYEWQK4T>

Enroll

Thaum twg xaiv tau sij hawm kawm lawm, yuav nthuav pom qhov kev kawm saum huab cua nyob rau ntawm daim phiaj rau tus neeg siv.

Yuav puav leej xa ib tsab ntawv email qhia rau tus neeg siv qhov chaw txuas thiab muaj txoj xaiv muab qhov kev kawm tso ntxiv rau tus neeg siv cov sij hawm.

My Session

AUGUST 2020

18

EVV Live Webinar Training for Provider Agencies - Part 1 (08.18.2020)

9:00 AM - 11:00 AM (CDT)

Add to Calendar

Change Session

Cancel Session

Instructor: [Joe Test](#)

Class Size: 100



9:00 AM - 11:00 AM (CDT)

Location: Webinar - <https://www.myroom.hpe.com/attend/MRP4JKYEWQK4T>

Starts: August 18, 2020 9:00 AM CDT

Ends: August 18, 2020 11:00 AM CDT

Subject: **WI - Electronic Visit Verification (EVV) Live Webinar Training for Provider Agencies - Part 1 - EVV Live Webinar Training for Provider Agencies - Part 1 (08.18.2020)**
 To: **josephptest**
 From: **noreply@myabsorb.com**
 Received: **Tue Jul 07 2020 08:55:18 GMT-0400 (Eastern Daylight Time)**

Hi Joe Test,

You have been enrolled in the following session of **WI - Electronic Visit Verification (EVV) Live Webinar Training for Provider Agencies - Part 1: EVV Live Webinar Training for Provider Agencies - Part 1 (08.18.2020)**

The details for your course are as follows:

Instructor(s): Joe Test

Start Date/Time: 08/18/2020 9:00:00 AM

Location: Webinar <https://www.myroom.hpe.com/attend/MRP4JKYEWQK4T>

- Tuesday, August 18, 2020 9:00:00 AM at Webinar ((No address))

You can access your courses at the below link:

www.sandatalearn.com

Good luck!

Sandata Technologies
training@sandata.com

Note: This is a system generated email. Please do not reply to this email.

10. Nias tus xib xub rov qab saum kab teev npe kom rov qab mus rau daim phiaj teev qhia muaj Ntuj 1, Ntu 2 thiab Ntu 3.



This course is part of the curriculum: Wisconsin DHS - Electronic Visit Verification (EVV) Live Webinar Training for Provider Agencies

11. Rov rhais dua cov kauj ruam 2 txog 4 kom txog thaum twg koj rau npe kawm tag nrho 3 ntu saum huab cua.

Faj Seeb: Yuav ua li cas yog koj mus koom tsis tau lub sij hawm kawm uas koj tau xaiv tseg?

1. Txuas rov qab mus rau LMS qhov vas sab: <https://sandatalearn.com>
2. Nias rau qhov **My Courses (Cov Kuv Kawm)**
3. Nias rau qhov kev kawm saum huab cua
4. Nias lub yeem **View (Saib)** nram qab ntu uas yuav muab hloov
5. Nias lub yeem **Change Session (Hloov Sij Haw Kawm)** kom xaiv tau hnuv kawm tshiab. Nias lub yeem **Cancel Session (Tso Tseg Sij Hawm Kawm)** kom tshem npe tawm ntawm lub sij hawm rau npe kawm mus xaiv hnuv tshiab los sis lub sij hawm yav tom ntej mus.