# A Case Study in Improving Surgical Outcomes in Wisconsin

Casey Stubbs, BSN, RN, CIC

Infection Prevention & Control Coordinator

Mercyhealth Hospital & Trauma Center-Janesville



# **Objectives**

- Recognize the value of the resources you have available to you
- Understand what a Surgical Care Bundle is
- Describe possible elements of a Surgical Care Bundle
- Understand the steps to take to implement a Surgical Care Bundle
- Identify "Lessons Learned"





#### How It All Came to Be...



- June 30, 2017- Received letter from DPH
- Aug. 22, 2017- Reached out to Gwen
- Sept. 11, 2017- Planning meeting
- Oct. 25, 2017- Pre-visit conference call



#### Consultative Visit with Dr. Edmiston

- Save the Date & Upcoming Event flyers
- Executive session
- Infection Prevention & Quality session
- Visit to the OR & SPD
- Presentation x 2





# The Mercyhealth Hospital & Trauma Center Surgical Care Bundle

#### **Pre-Hospital Interventions**

Preadmission showers

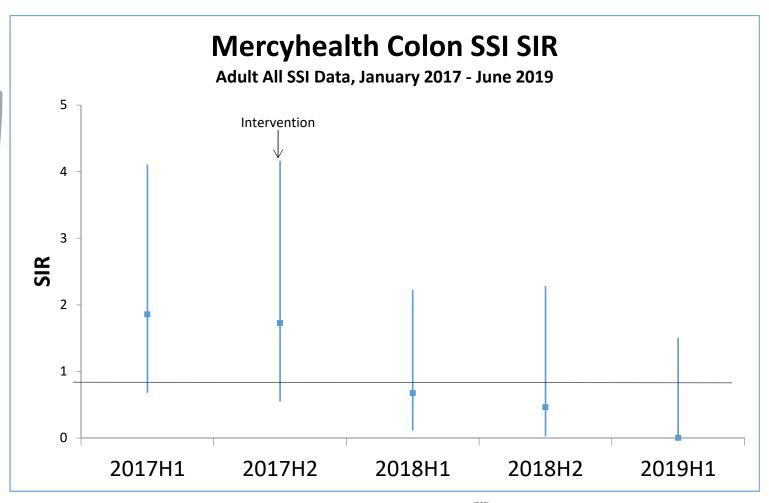
Mechanical bowel prep with oral antibiotics



Hospital Interventions	
Preoperative shower	Perioperative oxygenation
Nasal decolonization	Surgical site preparation
Oral care	Intraoperative wound irrigation
Glycemic control	Glove change prior to fascial/subcuticular closure
Antimicrobial prophylaxis	Dedicated colorectal closure tray
Appropriate hair removal	Antimicrobial sutures
Normothermia	= Colorectal procedures only

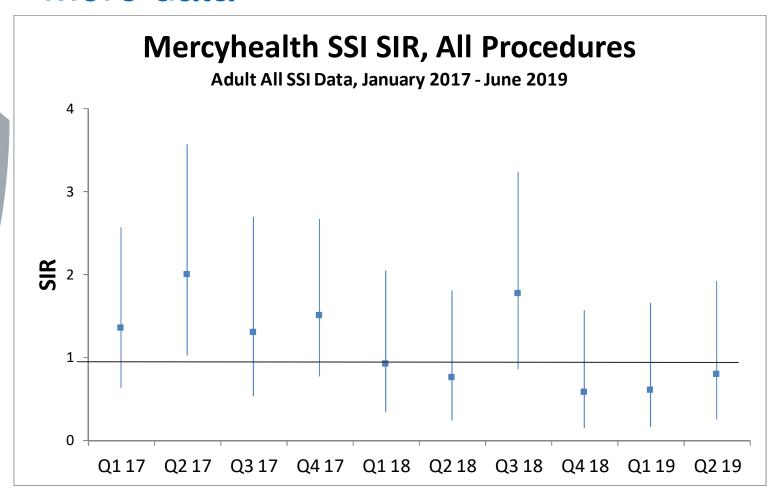


### So What Does the Data Show?



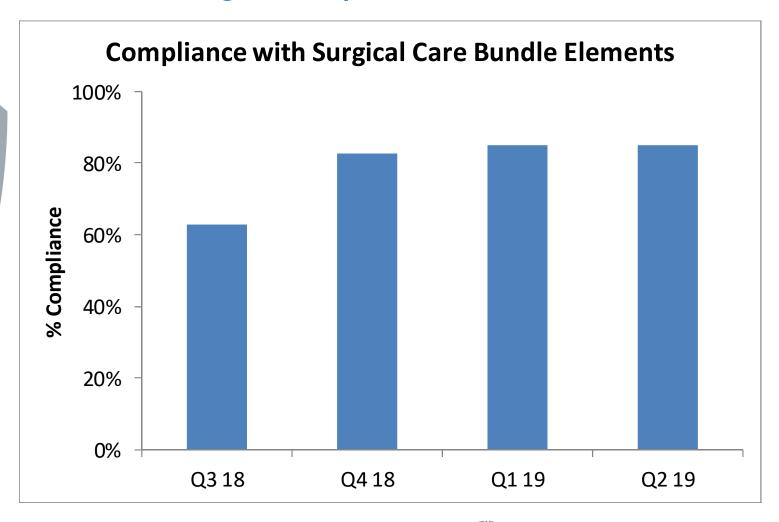


#### More data





# **Monitoring Compliance**





#### Lessons Learned

- Physician champion
- Roll out at once vs. a few components at a time
- Defining how to measure compliance early
- Communication is key





# So That's it Right?



- Roll out to the CAHs
- Annual review of evidence
- Continue to refine reports
- Improve EPIC documentation
- Continue to work towards zero!



# Questions







