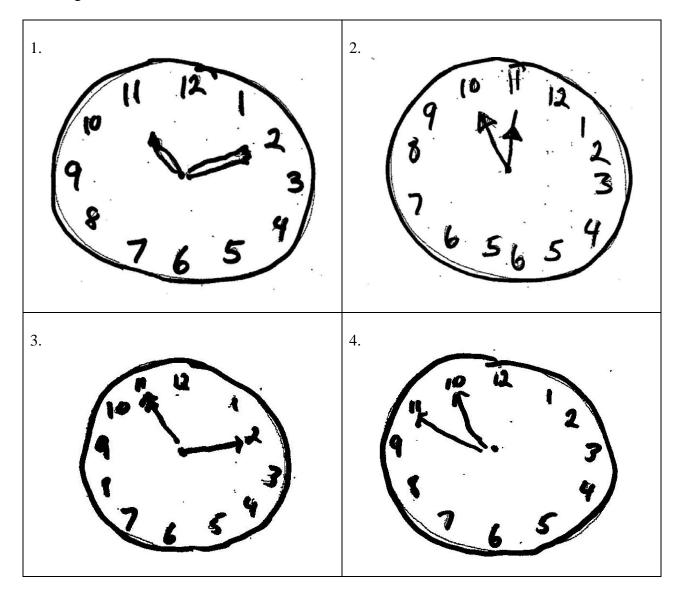
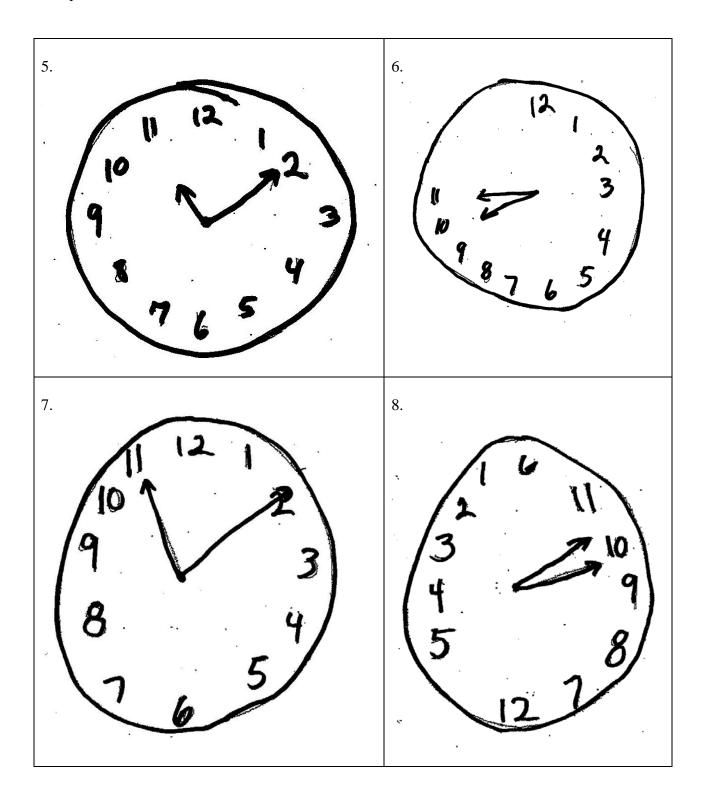
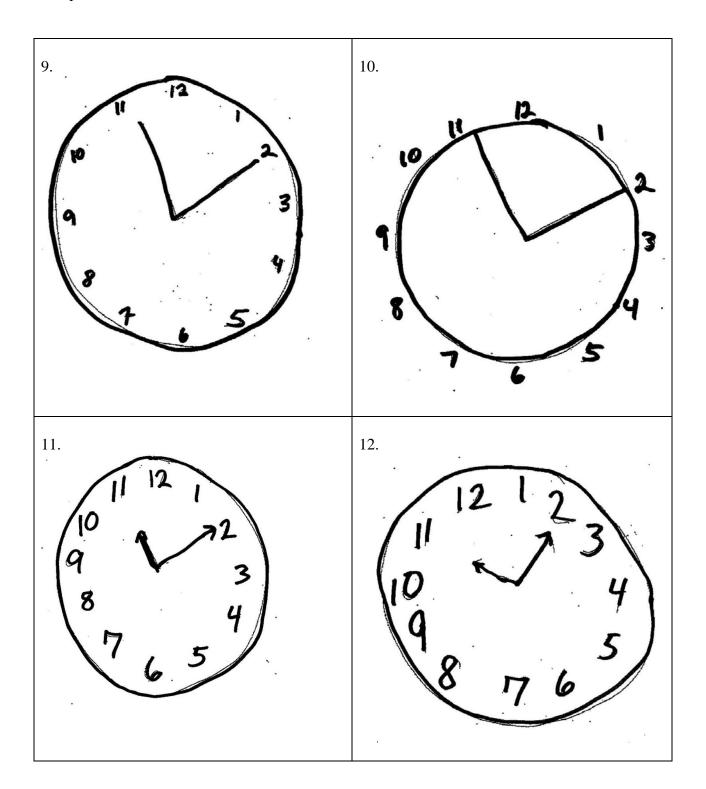
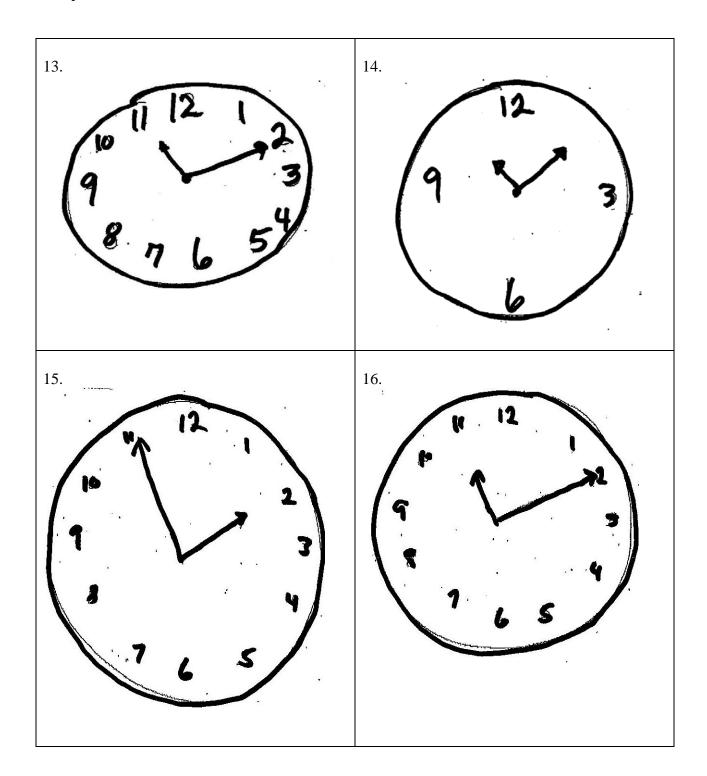
Sample Clocks

The following examples are of clock drawings performed by the individuals who were screened as a part of the pilot study. These examples may be used to practice scoring the clock draw. The score and interpretation for each clock is listed on the answer key following the example clock drawings.









Scoring Clock Drawing Answer Key

- 1. Correct clock score 2.
- 2. Incorrect clock score 0.
- 3. Correct clock score 2. The slight error in hand length and placement are minor.
- 4. Incorrect clock score 0. This is a classic example of a clock draw from someone with cognitive impairment.
- 5. Correct clock score 2.
- 6. Incorrect clock score 0.
- 7. Correct clock score 2. The hand length error is minor.
- 8. Incorrect clock score 0.
- 9. Correct clock score 2.
- 10. Incorrect clock score 0. Directions state to "put all the numbers in the circle". The numbers are outside of the circle.
- 11. Correct clock score 2.
- 12. Correct clock score 2. The number placement error is minor.
- 13. Correct clock score 2.
- 14. Incorrect clock score 0. Directions state to "put all the numbers in the circle". Not all the numbers are included.
- 15. Incorrect clock score 0. The hand length error is severe and shows the incorrect time. (It actually reads 1:55, or 5 minutes to 2:00.)
- 16. Correct clock score 2.