







RESPIRATORY VIRUS SURVEILLANCE REPORT

Week 44, Ending November 6, 2021

Wisconsin Department of Health Services | Division of Public Health

Bureau of Communicable Diseases | Communicable Diseases Epidemiology Section

www.dhs.wisconsin.gov/dph/bcd.htm | dhsdphbcd@dhs.wi.gov



INFLUENZA LIKE ILLNESS (ILI) ACTIVITY









UNITED STATES



🕨 ILI: HIGH LEVELS 💢 ILI: MODERATE LEVELS 🤵 ILI: BELOW BASELINE

ILI: INSUFFICIENT DATA

AT-A-GLANCE:

Predominant Viruses of the Week:

RSV and Rhino/enterovirus are the predominant viruses this week.

Current Alerts:

While influenza activity remains low, confirmed cases of influenza have increased in Wisconsin. Nationwide, early data indicates influenza A/H3 to be the predominant flu virus in circulation.

Additional data on SARS-CoV-2 (the virus causing COVID-19) trends in Wisconsin can be found at:

https://www.dhs.wisconsin.gov/covid-19/data.htm

INFLUENZA-ASSOCIATED PEDIATRIC DEATHS REPORTED:

	Week 44, 2021	October 1, 202 to present			
Wisconsin	0	0			
Nationwide	0	0			

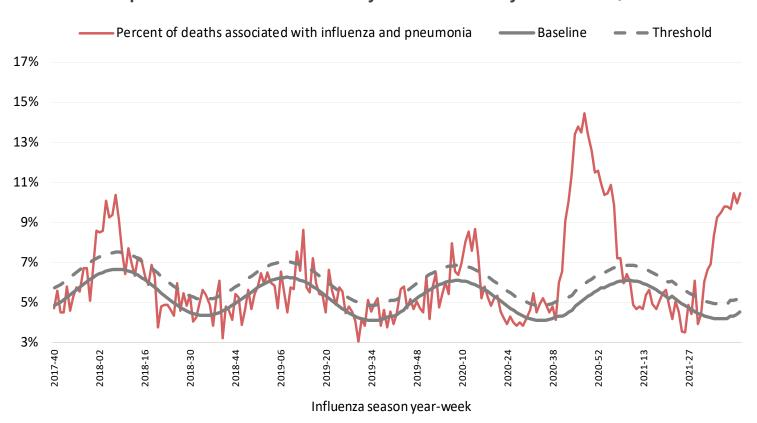
For National US influenza surveillance statistics visit: www.cdc.gov/flu/weekly/



INFLUENZA AND PNEUMONIA-ASSOCIATED MORTALITY

Influenza and Pneumonia Deaths, Wisconsin

Influenza- and pneumonia-associated deaths by influenza season year and week, Wisconsin



Influenza- and pneumonia-associated deaths by most recent 3 week period.

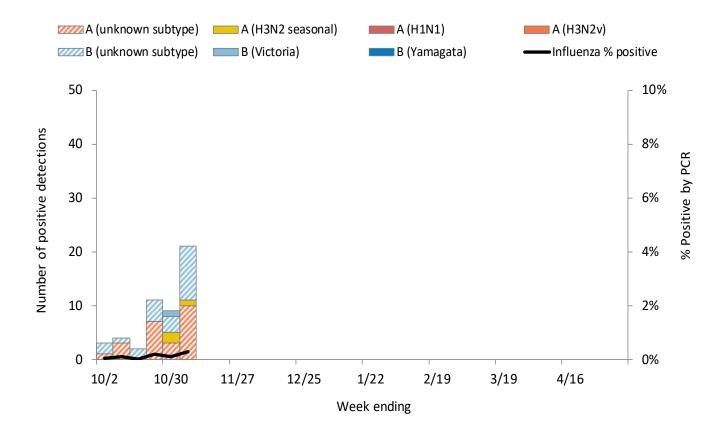
Influenza season week	Influenza- associated deaths (I)	Pneumonia- associated deaths (P)	Percent I+P of all deaths	Baseline I+P of all deaths	Threshold I+P of all deaths
42	0	127	9.9%	4.3%	5.2%
43	0	133	10.5%	4.3%	5.3%
44 Preliminary Data	0	120	12.5%	4.3%	5.%

Data source: <u>DPH, Office of Health Informatics</u>



WISCONSIN LABORATORY SURVEILLANCE FOR RESPIRATORY VIRUSES BY PCR

Wisconsin positive influenza results and subtypes by PCR

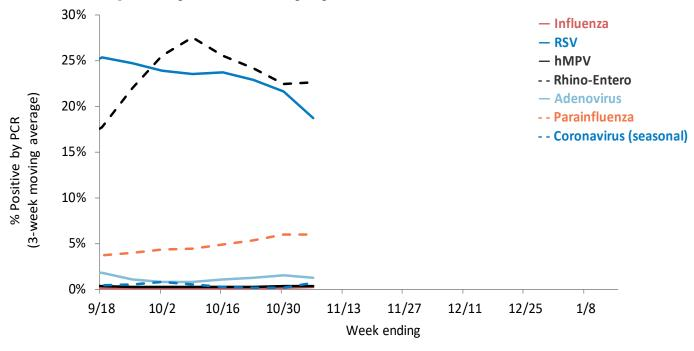


Cumulative number of positive influenza PCR tests by subtype October 9, 2021 to present

	A (2009 H1N1)	Influenza A: A (H3N2)	54% A (Unknown)	B (Victoria)	Influenza B: B (Yamagata)	46% B (Unknown)	Total
Total positive (n)	0	3	24	1	0	22	50
% of total positive	0%	6%	48%	2%	0%	44%	100%

WISCONSIN LABORATORY SURVEILLANCE FOR RESPIRATORY VIRUSES BY PCR

Trends in respiratory virus activity by PCR



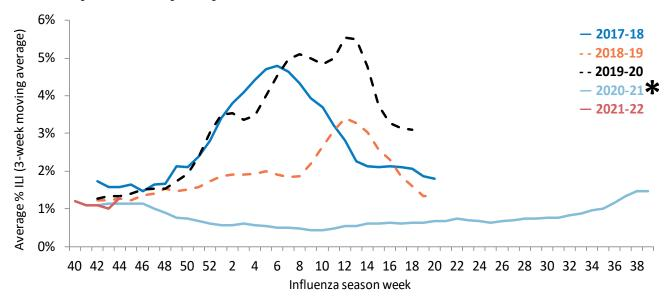
Week 44 Ending on November 6, 2021

Week 44 Linding on November 0, 2021															
		Pos	itive	ive Positiv		Influenza A			Influenza B						
Respiratory virus	Tested	(n)		(%)		H3N2		2009 H1N1	Unknown		Victoria		Yamagata		Unknown
Influenza	8187	2	21	0.3%	6	1 0		0	1	0	0		0		10
Respiratory viru	s Te	sted		sitive (n)		sitive Parainfluenza 1 Parainflue		influen	nza 2 Par		arainfluenza 3 P		rainfluenza 4		
Parainfluenza	12	215	(67	5.5	5.5% 0		0	20				23		24
Respiratory virus Testo		ted	Positive (n)		Positive (%)		%) CoV 229E		CoV	OC43		CoV NL63		CoV HKU1	
Coronavirus (seasonal) 26		53	4		1	.5%	0	0		4		0		0	
Respiratory virus				Tested					Posi	tive (n)			Pos	itive	(%)

Respiratory virus	Tested	Positive (n)	Positive (%)
RSV	4844	732	15.1%
Human metapneumovirus	1228	3	0.2%
Rhino-enterovirus	1178	261	22.2%
Adenovirus	263	3	0.8%

WISCONSIN STATE SUMMARY

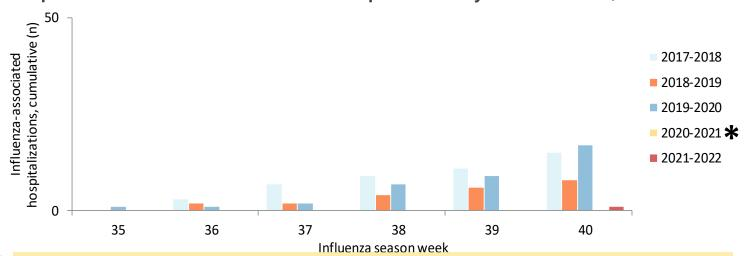
ILI activity trend analysis by influenza season, Wisconsin



Influenza-associated hospitalizations, Wisconsin Electronic Disease Surveillance System October 1, 2021 to present

Ago group	Total		lr	nfluenza subty	уре		Admitted	Required	Pregnant	Postpartum (≤6 weeks)
Age group (years)	reported (n)	A (2009 H1N1)	A (H3N2)	A (Unknown)	В	Not reported	to ICU	mechanical ventilation		
<1	0	0	0	0	0	0	0	0		
1-4	0	0	0	0	0	0	0	0		
5-17	0	0	0	0	0	0	0	0		
18-49	1	0	0	0	1	0	0	0	0	0
50-64	0	0	0	0	0	0	0	0		
65+	1	0	0	1	0	0	0	0		
Total	2	0	0	1	1	0	0	0	0	0

Reported cumulative influenza-associated hospitalizations by influenza season, Wisconsin

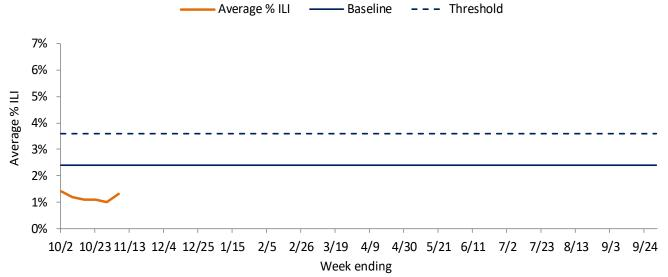


The 2020 - 2021 influenza season was unusually low due much in part to the ongoing COVID-19 pandemic. As such, numbers for that season are substantially different than previous seasons and should be considered an anomaly.



ILI ACTIVITY TREND ANALYSIS



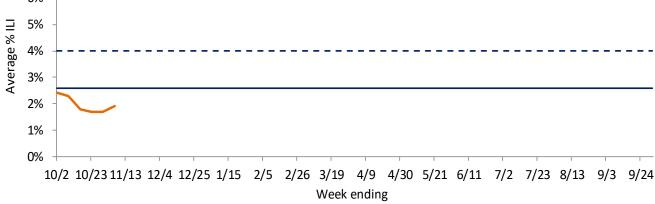


—— Baseline

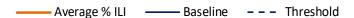
Northeastern Region

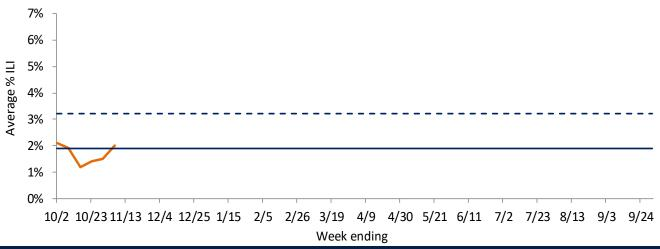


Average % ILI



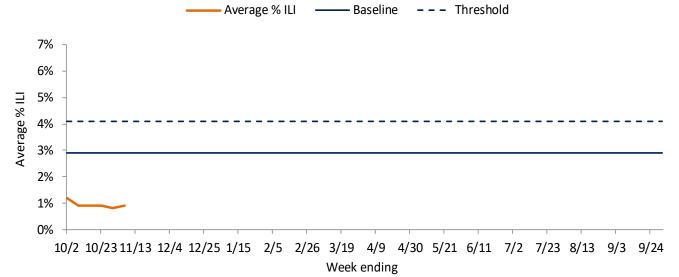
Northern Region



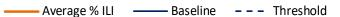


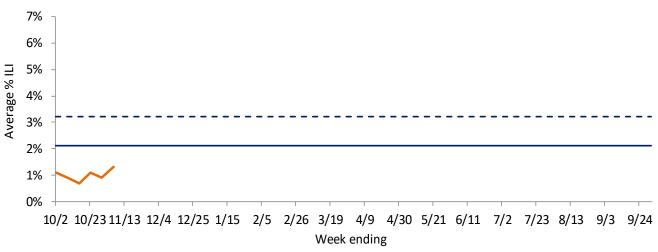
ILI ACTIVITY TREND ANALYSIS





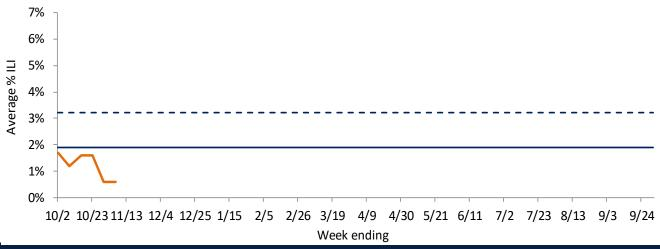
Southern Region





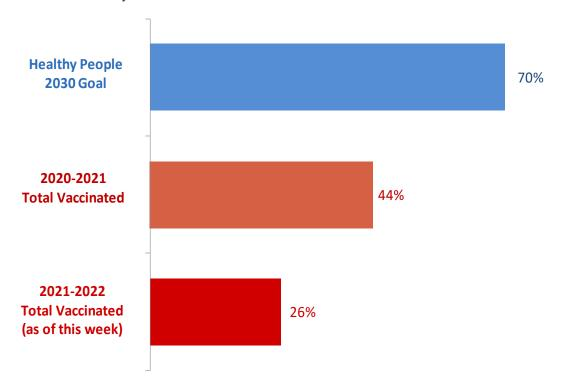
Western Region







Cumulative percentage of Wisconsin residents who received 1 or more doses of influenza vaccine, 2021-2022 influenza season



Data source: All influenza vaccination rates presented were calculated using data from the Wisconsin Immunization Registry (numerator) and Wisconsin population estimates (denominator).

Influenza vaccine composition 2021-2022:

Egg-based vaccines are recommended to contain:

- A/Victoria/2570/2019 (H1N1) pdm09-like virus
- A/Cambodia/e0826360/2020 (H3N2)-like virus
- B/Washington/02/2019- like virus (B/Victoria lineage)
- B/Phuket/3073/2013-like virus (B/Yamagata lineage)

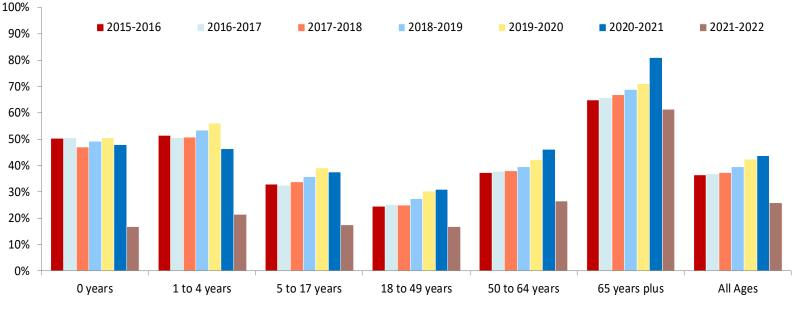
Cell- or recombinant-based vaccines are recommended to contain:

- A/Wisconsin/588/2019 (H1N1) pdm09-like virus
- A/Cambodia/e0826360/2020 (H3N2)-like virus
- B/Washington/02/2019- like virus (B/Victoria lineage)
- B/Phuket/3073/2013-like virus (B/Yamagata lineage)



SEASONAL INFLUENZA VACCINATION

Percentage of Wisconsin residents who received one or more doses of influenza vaccine, by age group and influenza season



Each season includes doses administered during the same time period (August 1 through May 3).

Percentage of Wisconsin residents who received one or more doses of influenza vaccine, by race and ethnicity and region, 2021-2022 influenza season

