

RESPIRATORY VIRUS SURVEILLANCE REPORT Week 5, Ending February 6, 2021

Wisconsin Department of Health Services | Division of Public Health Bureau of Communicable Diseases | Communicable Diseases Epidemiology Section www.dhs.wisconsin.gov/dph/bcd.htm | dhsdphbcd@dhs.wi.gov





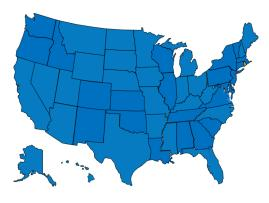
INFLUENZA LIKE ILLNESS (ILI) ACTIVITY

STATE OF WISCONSIN

REGION V OF US (WI, MN, IL, MI, OH, IN)







ILI: HIGH LEVELS ILI: MODERATE LEVELS ILI: BELOW BASELINE

ILI: INSUFFICIENT DATA

AT-A-GLANCE:

Predominant Viruses of the Week: Rhino/enterovirus and SARS-CoV-2 (virus causing COVID-19)

Current Alerts:

The pneumonia death rate dropped below 10% for the first time since October 2020.

Additional data on SARS-CoV-2 (the virus causing COVID-19) trends in Wisconsin can be found at:

https://www.dhs.wisconsin.gov/covid-19/data.htm

INFLUENZA-ASSOCIATED **PEDIATRIC DEATHS REPORTED:**

	Week 5, 2021	October 1, 2020 to present
Wisconsin	0	0
Nationwide	0	1



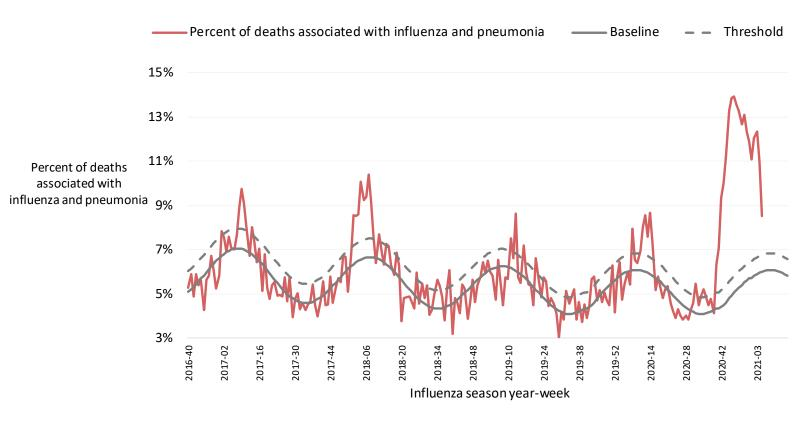
For National US influenza surveillance statistics visit: <u>www.cdc.gov/flu/weekly/</u>



INFLUENZA AND PNEUMONIA-ASSOCIATED MORTALITY

Influenza and Pneumonia Deaths, Wisconsin

Influenza- and pneumonia-associated deaths by influenza season year and week, Wisconsin



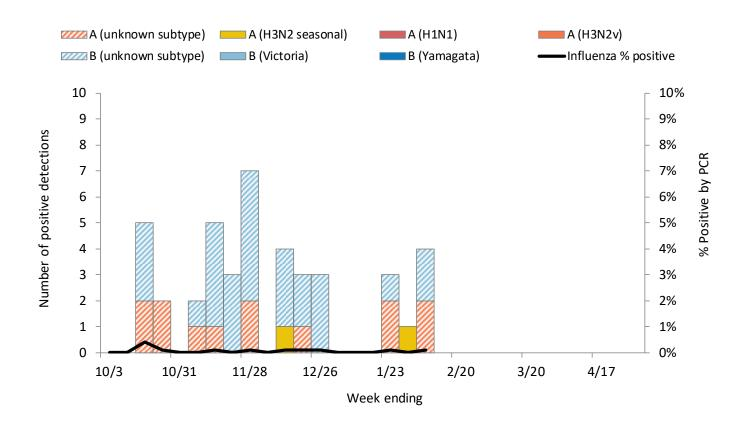
Influenza- and pneumonia-associated deaths by most recent influenza season week, Wisconsin, 2020-2021 season

Influenza season week	Influenza- associated deaths (I)	Pneumonia -associated deaths (P)	Percent I+P of all deaths	Baseline I+P of all deaths	Threshold I+P of all deaths
3	0	159	12.3%	5.9%	6.7%
4	0	125	10.9%	6.0%	6.8%
5 Preliminary Data	0	77	8.5%	6.0%	6.8%
Seasonal total	0	2977	11.4%	NA	NA

Data source: DPH. Office of Health Informatics



Wisconsin positive influenza results and subtypes by PCR

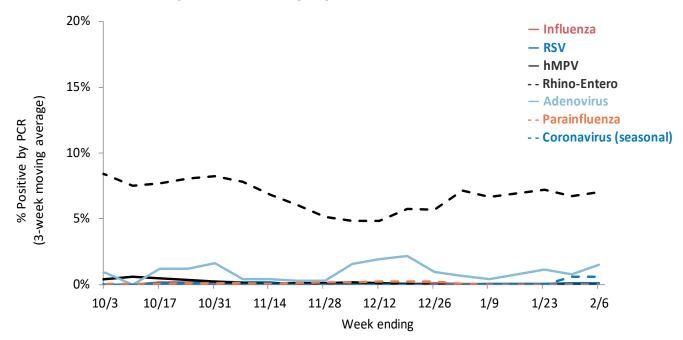


Cumulative number of positive influenza PCR tests by subtype October 1, 2020 to present

	A (2009 H1N1)	Influenza A: A (H3N2)	36% A (Unknown)	B (Victoria)	Influenza B: B (Yamagata)	64% B (Unknown)	Total
Total positive (n)	0	2	13	0	0	27	42
% of total positive	0%	5%	31%	0%	0%	64%	100%

WISCONSIN LABORATORY SURVEILLANCE FOR RESPIRATORY VIRUSES BY PCR

Trends in respiratory virus activity by PCR

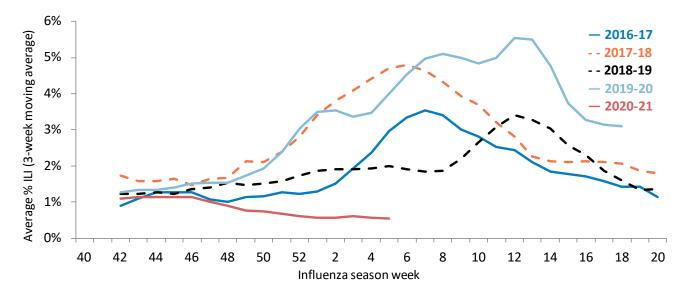


Week 5: Ending on February 6, 2021

	Posi	Posit	tive Positive		e	Influenza A					Influenza B			
Respiratory virus	Tested (r) (%)		H3N	2	2009 H1N1	Unk	Unknown		o ria	Yamagata		Unknown
Influenza	3877	2		0.1%	0		0	2		0		0		2
Respiratory virus Tested		sted	Posit (n		Positive (%)	Parainfl		1 Parainfluen		za 2	a 2 Parainfluenza 3		Parainfluenza 4	
Parainfluenza 764		64	0)	0%	0% 0		0			0		0	
Respiratory vir	Respiratory virus Test		ed P	ositive	(n) Posit	n) Positive (%)		/ 229E CoV		OC 43	3 CoV NL63			CoV HKU1
Coronavirus (sea	Coronavirus (seasonal) 9			0	0%		0	0		0 2			0	
Respiratory	Respiratory virus			Tested				Positive (n)				Positive (%)		
RSV				1506				1				0.1%		
Human metapneumovirus				778				0				0%		
Rhino-enterovirus				770				50				6.5%		
Adenovirus				91				2				2.2%		

WISCONSIN STATE SUMMARY

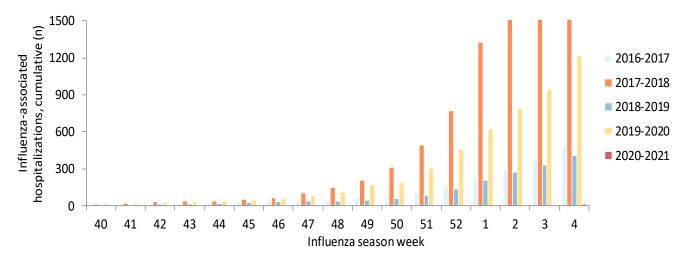
ILI activity trend analysis by influenza season, Wisconsin



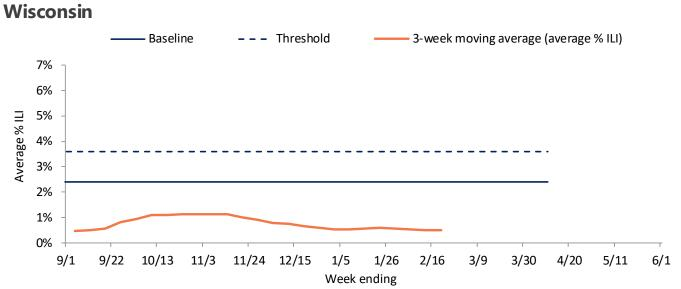
Influenza-associated hospitalizations, Wisconsin Electronic Disease Surveillance System October 1, 2020 to present

	Total		Ir	nfluenza subty	ре	Admitted	Required		Postpartum	
Age group (years)	reported (n)	A (2009 H1N1)	A (H3N2)	A (Unknown)	В	Not reported	to ICU	mechanical ventilation	Pregnant	(≤6 weeks)
<1	0	0	0	0	0	0	0	0		
1-4	0	0	0	0	0	0	0	0		
5-17	0	0	0	0	0	0	0	0		
18-49	2	0	0	0	2	0	0	0	0	0
50-64	4	0	0	2	2	0	0	0		
65+	5	0	0	1	4	0	0	0		
Total	11	0	0	3	8	0	0	0	0	0

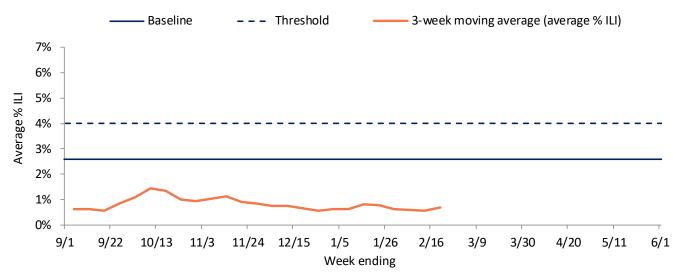
Reported cumulative influenza-associated hospitalizations by influenza season, Wisconsin



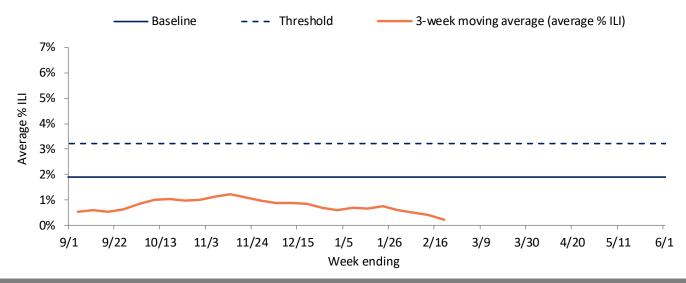
ILI ACTIVITY TREND ANALYSIS



Northeastern Region

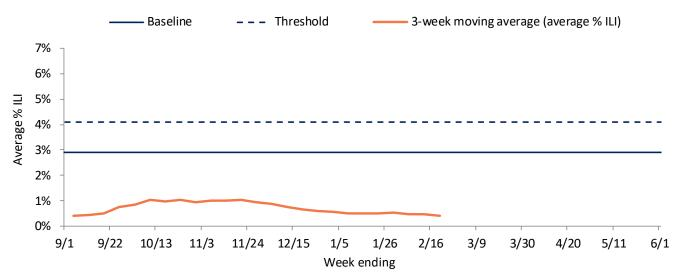




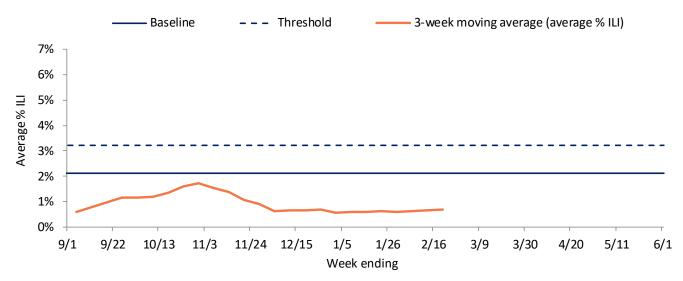


ILI ACTIVITY TREND ANALYSIS

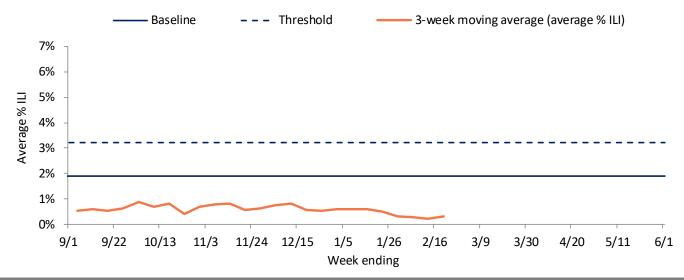
Southeastern Region



Southern Region



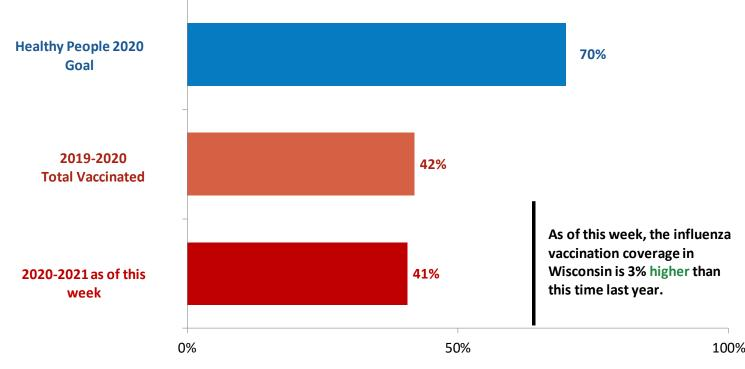






SEASONAL INFLUENZA VACCINATION

Cumulative percentage of Wisconsin residents who received 1 or more doses of influenza vaccine, 2020-2021 influenza season



Data source: All influenza vaccination rates presented were calculated using data from the Wisconsin Immunization Registry (numerator) and Wisconsin population estimates (denominator).

Influenza vaccine composition 2020-2021:

Trivalent (three-component) egg-based vaccines are recommended to contain:

- A/Guangdong-Maonan/SWL1536/2019 (H1N1)pdm09-like virus (updated)
- A/Hong Kong/2671/2019 (H3N2)-like virus (updated)
- B/Washington/02/2019 (B/Victoria lineage)-like virus (updated)

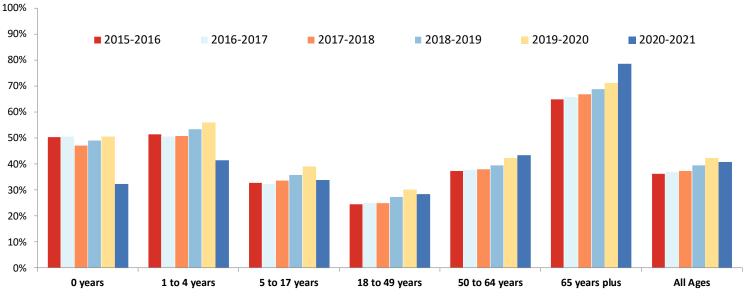
Quadrivalent (four-component) egg-based vaccines, which protect against a second lineage of B viruses, are recommended to contain: the three recommended viruses above, plus B/Phuket/3073/2013 -like (Yamagata lineage) virus.

Cell- or recombinant-based vaccines are recommended to contain:

- A/Hawaii/70/2019 (H1N1)pdm09-like virus (updated)
- A/Hong Kong/45/2019 (H3N2)-like virus (updated)
- B/Washington/02/2019 (B/Victoria lineage)-like virus (updated)
- B/Phuket/3073/2013-like (Yamagata lineage) virus

SEASONAL INFLUENZA VACCINATION

Percentage of Wisconsin residents who received one or more doses of influenza vaccine, by age group and influenza season



Each season includes doses administered during the same time period (August 1 through May 3).

Percentage of Wisconsin residents who received one or more doses of influenza vaccine, by race and ethnicity and region, 2020-2021 influenza season

