







RESPIRATORY VIRUS SURVEILLANCE REPORT

Week 23, Ending June 12, 2021

Wisconsin Department of Health Services | Division of Public Health

Bureau of Communicable Diseases | Communicable Diseases Epidemiology Section

www.dhs.wisconsin.gov/dph/bcd.htm | dhsdphbcd@dhs.wi.gov





INFLUENZA LIKE ILLNESS (ILI) ACTIVITY

STATE OF WISCONSIN



REGION V OF US (WI, MN, IL, MI, OH, IN)



UNITED STATES



ILI: HIGH LEVELS ILI: MODERATE LEVELS ILI: BELOW BASELINE

ILI: INSUFFICIENT DATA

AT-A-GLANCE:

Predominant Viruses of the Week:

Rhino/enterovirus and seasonal coronaviruses are the predominant viruses this week.

Current Alerts:

Additional data on SARS-CoV-2 (the virus causing COVID-19) trends in Wisconsin can be found at:

https://www.dhs.wisconsin.gov/covid-19/data.htm

INFLUENZA-ASSOCIATED PEDIATRIC DEATHS REPORTED:

	Week 23, 2021	October 1, 202 to present			
Wisconsin	0	0			
Nationwide	0	1			



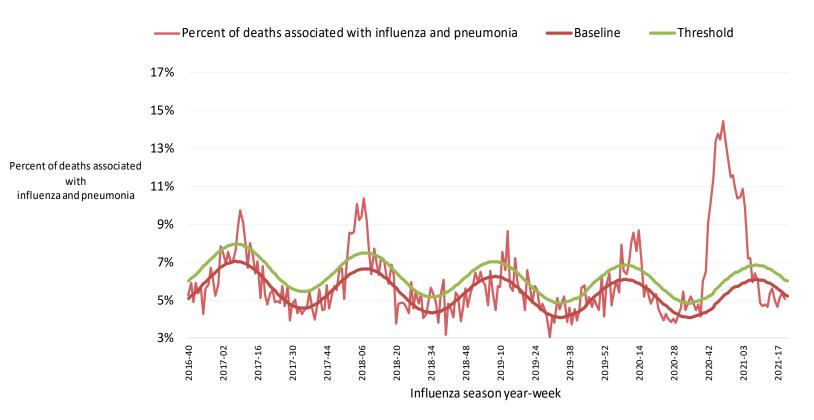
For National US influenza surveillance statistics visit: www.cdc.gov/flu/weekly/



INFLUENZA AND PNEUMONIA-ASSOCIATED MORTALITY

Influenza and Pneumonia Deaths, Wisconsin

Influenza- and pneumonia-associated deaths by influenza season year and week, Wisconsin



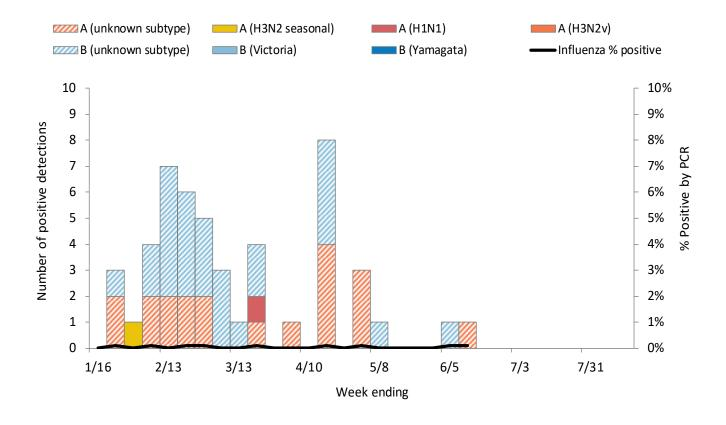
Influenza- and pneumonia-associated deaths by most recent influenza season week, Wisconsin, 2020-2021 season

Influenza season week	Influenza- associated deaths (I)	Pneumonia- associated deaths (P)	Percent I+P of all deaths	Baseline I+P of all deaths	Threshold I+P of all deaths
21	0	51	5.0%	5.2%	6.0%
22	0	47	4.6%	5.1%	5.9%
23 Preliminary Data	0	46	5.3%	5.1%	5.9%
Seasonal total	0	4102	8.8%	NA	NA

Data source: **DPH**, Office of Health Informatics

WISCONSIN LABORATORY SURVEILLANCE FOR RESPIRATORY VIRUSES BY PCR

Wisconsin positive influenza results and subtypes by PCR

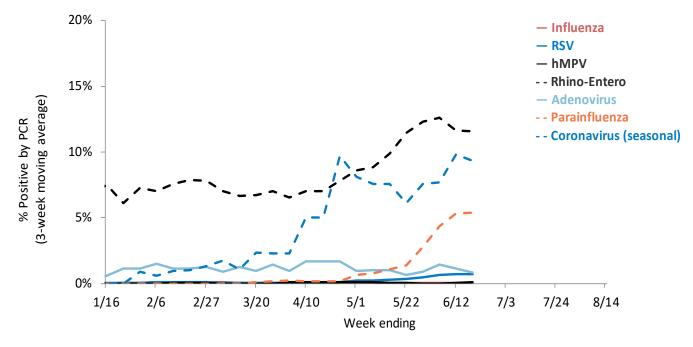


Cumulative number of positive influenza PCR tests by subtype October 1, 2020 to present

	A (2009 H1N1)	Influenza A: A (H3N2)	39% A (Unknown)	B (Victoria)	Influenza B: B (Yamagata)	61% B (Unknown)	Total
Total positive (n)	2	2	29	0	0	51	84
% of total positive	2%	2%	35%	0%	0%	61%	100%

WISCONSIN LABORATORY SURVEILLANCE FOR RESPIRATORY VIRUSES BY PCR

Trends in respiratory virus activity by PCR



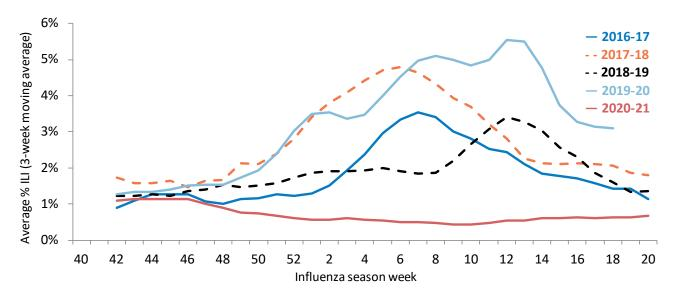
Week 23: Ending on June 12, 2021

Respiratory virus		Positivo	tive	Positive		Influenza A				Influenza B					
	Tested	(n	(n)			H3N2		2009	Unk	nknown Vict		oria	Yamagata		Unknown
Influenza	1751	1		0.19	%	0 0 1		1	(0 0			0		
Respiratory virus	Те	sted		itive n)		itive Parainfluenza 1 Parainfluen:		za 2 Parainfluenza 3		Parainfluenza 4					
Parainfluenza	6	631 31 4.9%		0	3		28		0						
Respirato ry vi i	rus	Teste	ed	Positiv	e (n)	Positive (%) CoV 229E CoV		OC 43	CoV NL63			CoV HKU1			
Coronavirus (seasonal)		146	5	13	13		8.9%		1.		2		1		0

Respirato ry virus	Tested	Positive (n)	Positive (%)
RSV	1020	5	0.5%
Human metapneumovirus	641	1	02%
Rhino-enterovirus	621	67	10.8%
Adenovirus	146	0	0%

WISCONSIN STATE SUMMARY

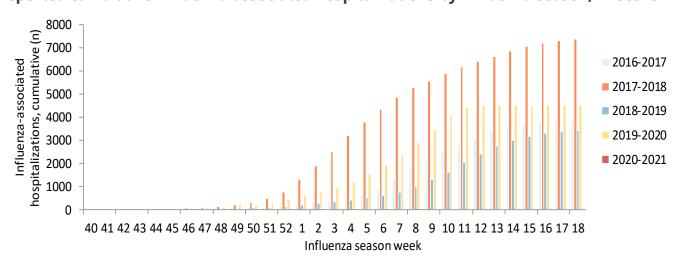
ILI activity trend analysis by influenza season, Wisconsin



Influenza-associated hospitalizations, Wisconsin Electronic Disease Surveillance System October 1, 2020 to present

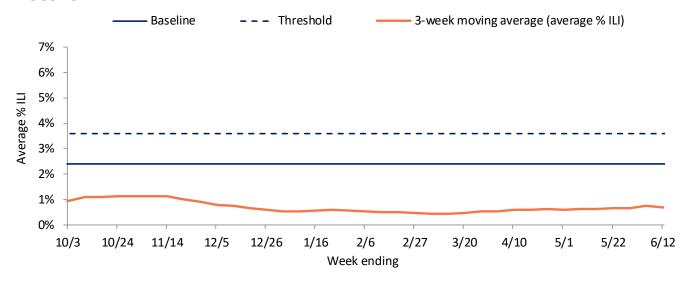
Ago group	Total		Ir	ıfluenza subty	ype	Admitted	Required		Postpartum	
Age group (years)	reported (n)	A (2009 H1N1)	A (H3N2)	A (Unknown)	В	Not reported	to ICU	mechanical ventilation	Pregnant	(≤6 weeks)
<1	0	0	0	0	0	0	0	0		
1-4	0	0	0	0	0	0	0	0		
5-17	0	0	0	0	0	0	0	0		
18-49	2	0	0	0	2	0	0	0	0	0
50-64	3	0	0	1	2	0	0	0		
65+	12	0	0	1	11	0	1	0		
Total	17	0	0	2	15	0	1	0	0	0

Reported cumulative influenza-associated hospitalizations by influenza season, Wisconsin

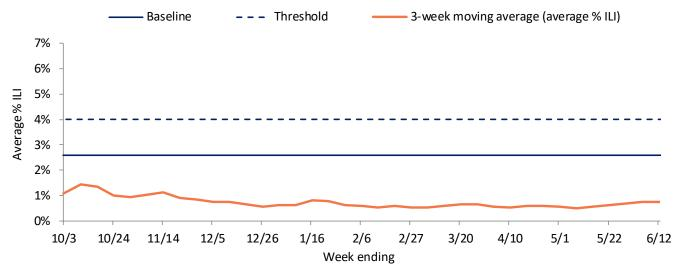


ILI ACTIVITY TREND ANALYSIS

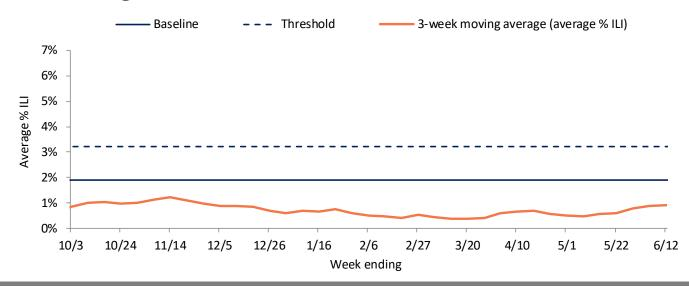
Wisconsin



Northeastern Region

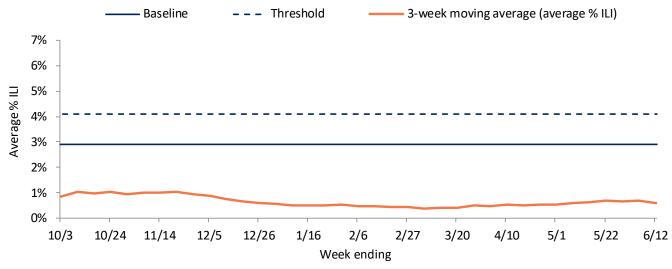


Northern Region

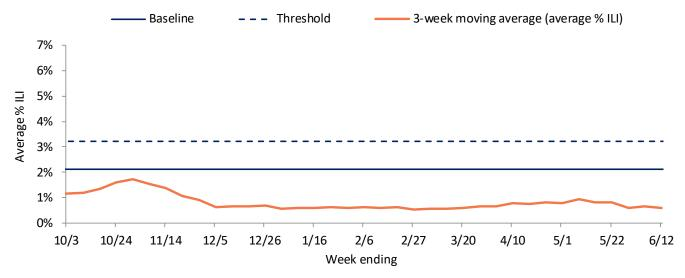


ILI ACTIVITY TREND ANALYSIS

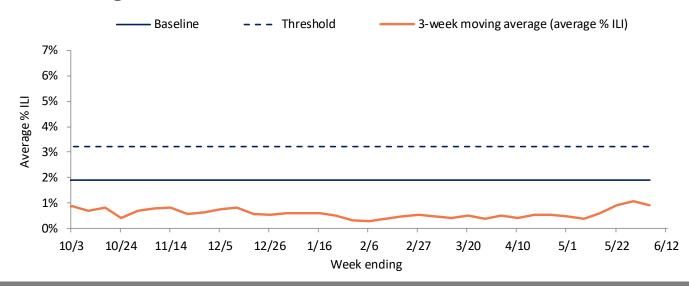
Southeastern Region



Southern Region

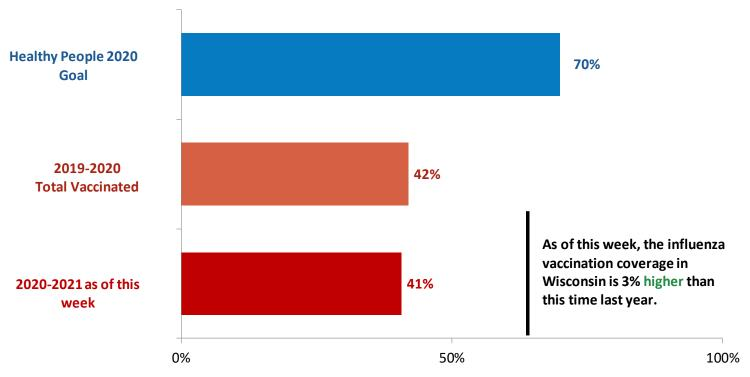


Western Region





Cumulative percentage of Wisconsin residents who received 1 or more doses of influenza vaccine, 2020-2021 influenza season



Data source: All influenza vaccination rates presented were calculated using data from the Wisconsin Immunization Registry (numerator) and Wisconsin population estimates (denominator).

Influenza vaccine composition 2020-2021:

Trivalent (three-component) egg-based vaccines are recommended to contain:

- A/Guangdong-Maonan/SWL1536/2019 (H1N1)pdm09-like virus (updated)
- A/Hong Kong/2671/2019 (H3N2)-like virus (updated)
- B/Washington/02/2019 (B/Victoria lineage)-like virus (updated)

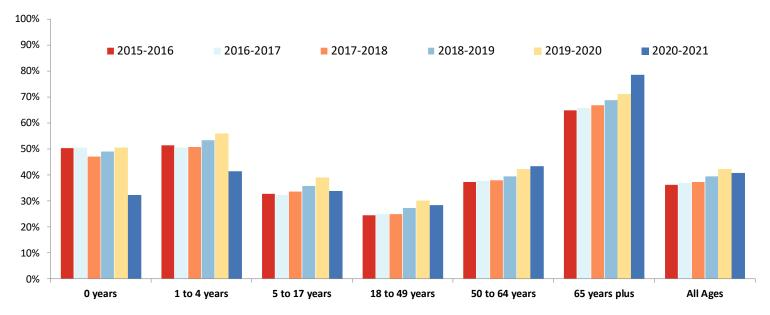
Quadrivalent (four-component) egg-based vaccines, which protect against a second lineage of B viruses, are recommended to contain: the three recommended viruses above, plus B/Phuket/3073/2013 -like (Yamagata lineage) virus.

Cell- or recombinant-based vaccines are recommended to contain:

- A/Hawaii/70/2019 (H1N1)pdm09-like virus (updated)
- A/Hong Kong/45/2019 (H3N2)-like virus (updated)
- B/Washington/02/2019 (B/Victoria lineage)-like virus (updated)
- B/Phuket/3073/2013-like (Yamagata lineage) virus

SEASONAL INFLUENZA VACCINATION

Percentage of Wisconsin residents who received one or more doses of influenza vaccine, by age group and influenza season



Each season includes doses administered during the same time period (August 1 through May 3).

Percentage of Wisconsin residents who received one or more doses of influenza vaccine, by race and ethnicity and region, 2020-2021 influenza season

