







RESPIRATORY VIRUS SURVEILLANCE REPORT

Week 2, Ending January 15, 2022

Wisconsin Department of Health Services | Division of Public Health

Bureau of Communicable Diseases | Communicable Diseases Epidemiology Section

www.dhs.wisconsin.gov/dph/bcd.htm | dhsdphbcd@dhs.wi.gov



INFLUENZA LIKE ILLNESS (ILI) ACTIVITY

STATE OF WISCONSIN



REGION V OF US (WI, MN, IL, MI, OH, IN)



UNITED STATES



ILI: HIGH LEVELS 🛑 ILI: MODERATE LEVELS 🔵 ILI: BELOW BASELINE

ILI: INSUFFICIENT DATA

AT-A-GLANCE:

Predominant Viruses of the Week:

Seasonal Coronaviruses are the predominant viruses this week.

Current Alerts:

Influenza-like illness activity has been decreasing for the previous 4 weeks.

Seasonal coronavirus activity increased significantly this week.

Additional data on SARS-CoV-2 (the virus causing COVID-19) trends in Wisconsin can be found at:

https://www.dhs.wisconsin.gov/covid-19/data.htm

INFLUENZA-ASSOCIATED PEDIATRIC DEATHS REPORTED:

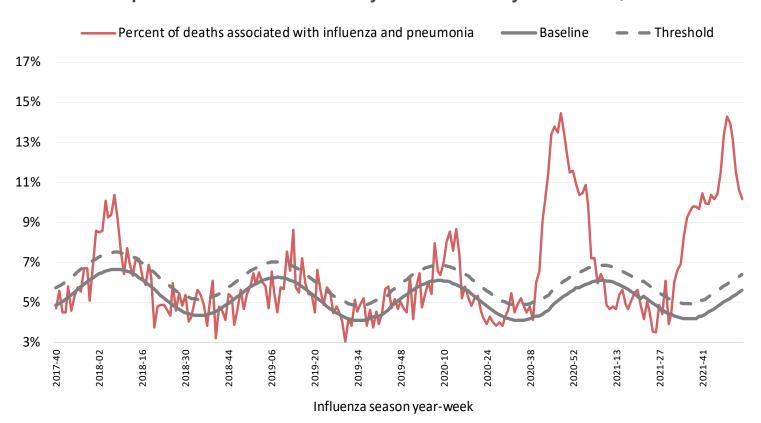
	Week 2, 2022	October 1, 202 to present			
Wisconsin	0	0			
Nationwide	2	5			

For National US influenza surveillance statistics visit: www.cdc.gov/flu/weekly/

INFLUENZA AND PNEUMONIA-ASSOCIATED MORTALITY

Influenza and Pneumonia Deaths, Wisconsin

Influenza- and pneumonia-associated deaths by influenza season year and week, Wisconsin



Influenza- and pneumonia-associated deaths by most recent 3 week period.

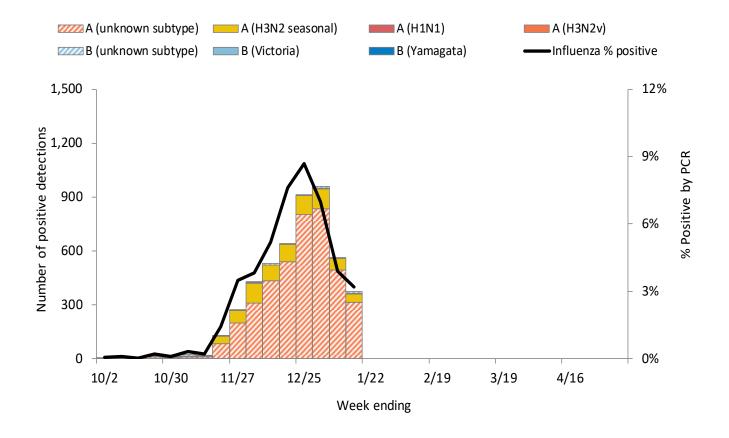
Influenza season week	Influenza- associated deaths (I)	Pneumonia- associated deaths (P)	Percent I+P of all deaths	Baseline I+P of all deaths	Threshold I+P of all deaths
52	3	170	11.6%	5.3%	6.1%
1	1	158	10.6%	5.4%	6.2%
2 Preliminary Data	0	128	10.2%	5.5%	6.3%

Data source: <u>DPH, Office of Health Informatics</u>



WISCONSIN LABORATORY SURVEILLANCE FOR RESPIRATORY VIRUSES BY PCR

Wisconsin positive influenza results and subtypes by PCR

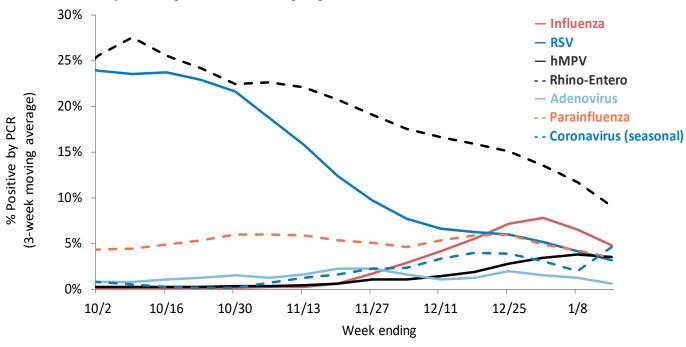


Cumulative number of positive influenza PCR tests by subtype October 9, 2021 to present

	A (2009 H1N1)	Influenza A: A (H3N2)	98% A (Unknown)	B (Victoria)	Influenza B: B (Yamagata)	2% B (Unknown)	Total
Total positive (n)	12	743	4,035	1	0	82	4,873
% of total positive	0%	15%	83%	0%	0%	2%	100%

WISCONSIN LABORATORY SURVEILLANCE FOR RESPIRATORY VIRUSES BY PCR

Trends in respiratory virus activity by PCR



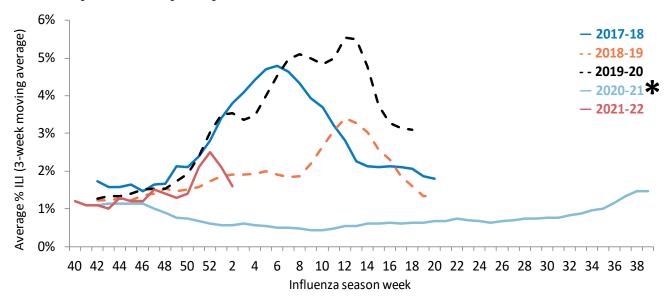
Week 2 Ending on January 15, 2022

B		_ Positiv	tive	Positi	ve	Influenza A					Influenza B					
Respiratory virus Tested (n))	(%)		H3N2		2009 H1N1 Unknown		known	Victoria		Yamagata		Unknown			
Influenza	11225	37	2	3.3%	ó	45 4 315 0		0			8					
Respiratory viru	ıs Te	sted		sitive (n)	Posit		Parai	nfluenza 1	Pa	rainfluen	ıza 2	2 Parainfluenza 3		Pa	Parainfluenza 4	
Parainfluenza	1.	225	í	29	2.4	%		0		3			11		15	
Respiratory v	irus	Test	ted	Positiv	/e (n)		itive %)	CoV 229	ĐE	CoV C	OC43 CoV NL63		CoV NL63 CoV HKU		CoV HKU1	
Coronavirus (seasonal)		29	8	29	29		7%	8		10		0 1			10	

Respiratory virus	Tested	Positive (n)	Positive (%)
RSV	5468	146	2.7%
Human metapneumovirus	1232	32	2.6%
Rhino-enterovirus	1194	80	6.7%
Adenovirus	298	2	0.7%

WISCONSIN STATE SUMMARY

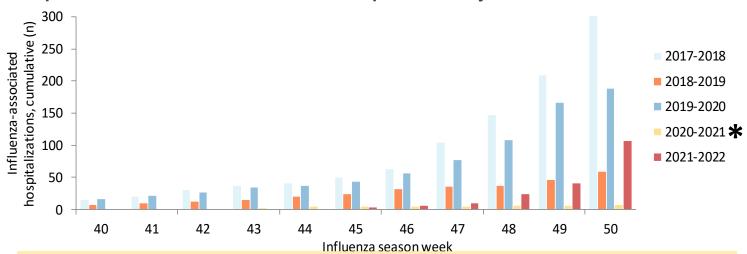
ILI activity trend analysis by influenza season, Wisconsin



Influenza-associated hospitalizations, Wisconsin Electronic Disease Surveillance System October 1, 2021 to present

Ago group	Total		lr	ıfluenza subt	уре		Admitted	Required		Postpartum
Age group (years)	reported (n)	A (2009 H1N1)	A (H3N2)	A (Unknown)	В	Not reported	to ICU	mechanical ventilation	Pregnant	(≤6 weeks)
<1	3	0	0	3	0	0	0	0		
1-4	8	1	0	6	1	0	4	0		
5-17	11	1	0	10	0	0	2	1		
18-49	40	0	3	36	1	0	5	0	5	0
50-64	25	0	1	22	2	0	4	0		
65+	121	0	4	105	12	0	5	2		
Total	208	2	8	182	16	0	20	3	5	0

Reported cumulative influenza-associated hospitalizations by influenza season, Wisconsin

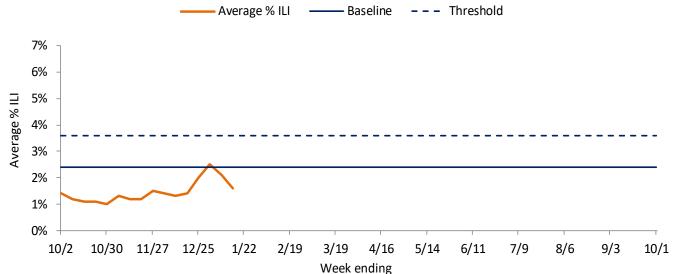


The 2020 - 2021 influenza season was unusually low due much in part to the ongoing COVID-19 pandemic. As such, numbers for that season are substantially different than previous seasons and should be considered an anomaly.

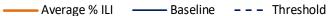


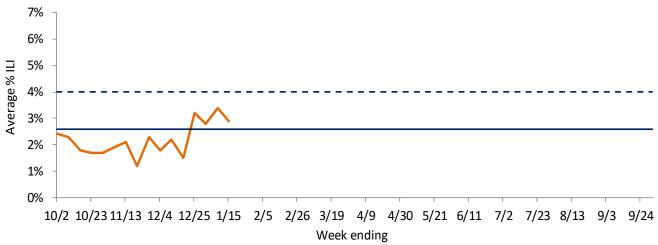
ILI ACTIVITY TREND ANALYSIS





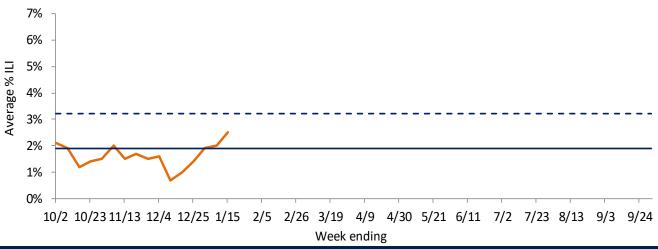
Northeastern Region





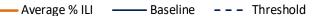
Northern Region

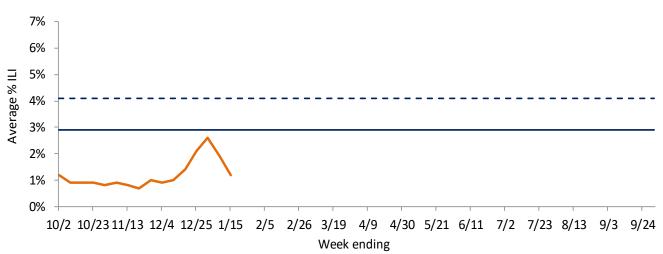




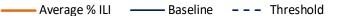
ILI ACTIVITY TREND ANALYSIS

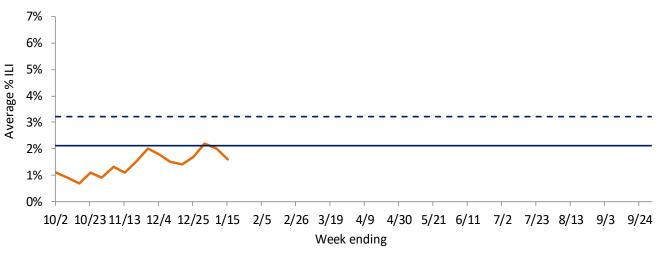






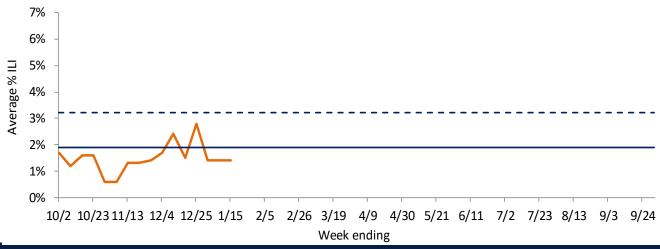
Southern Region





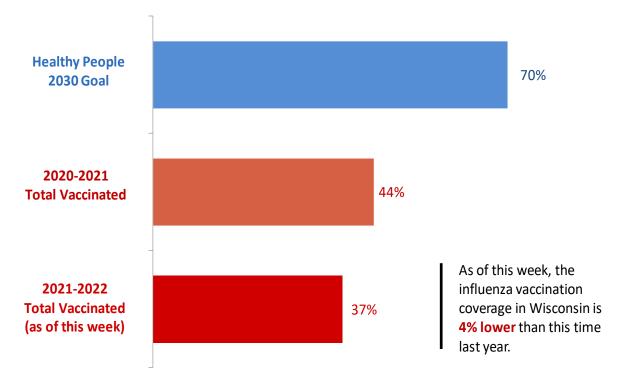
Western Region







Cumulative percentage of Wisconsin residents who received 1 or more doses of influenza vaccine, 2021-2022 influenza season



Data source: All influenza vaccination rates presented were calculated using data from the Wisconsin Immunization Registry (numerator) and Wisconsin population estimates (denominator).

Influenza vaccine composition 2021-2022:

Egg-based vaccines are recommended to contain:

- A/Victoria/2570/2019 (H1N1) pdm09-like virus
- A/Cambodia/e0826360/2020 (H3N2)-like virus
- B/Washington/02/2019- like virus (B/Victoria lineage)
- B/Phuket/3073/2013-like virus (B/Yamagata lineage)

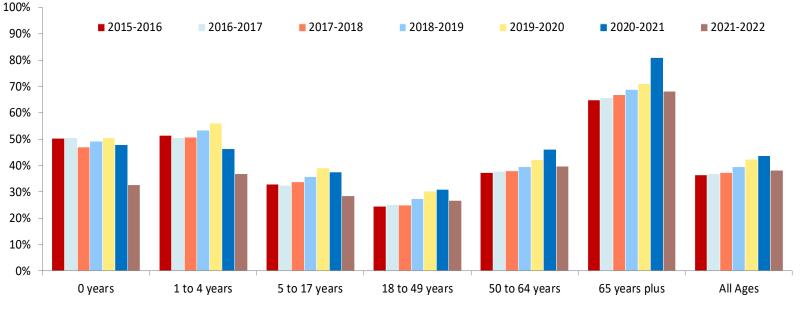
Cell- or recombinant-based vaccines are recommended to contain:

- A/Wisconsin/588/2019 (H1N1) pdm09-like virus
- A/Cambodia/e0826360/2020 (H3N2)-like virus
- B/Washington/02/2019- like virus (B/Victoria lineage)
- B/Phuket/3073/2013-like virus (B/Yamagata lineage)



SEASONAL INFLUENZA VACCINATION

Percentage of Wisconsin residents who received one or more doses of influenza vaccine, by age group and influenza season



Each season includes doses administered during the same time period (August 1 through May 3).

Percentage of Wisconsin residents who received one or more doses of influenza vaccine, by race and ethnicity and region, 2021-2022 influenza season

